

Leveraged Buyouts: An Overview of the Literature

Finance Working Paper N° 492/2017 January 2017 Luc Renneboog Tilburg University and ECGI

Cara Vansteenkiste Tilburg University

© Luc Renneboog and Cara Vansteenkiste 2017. All rights reserved. Short sections of text, not to exceed two paragraphs, may be quoted without explicit permission provided that full credit, including © notice, is given to the source.

This paper can be downloaded without charge from: http://ssrn.com/abstract_id=2896653

www.ecgi.org/wp

european corporate governance institute

ECGI Working Paper Series in Finance

Leveraged Buyouts: An Overview of the Literature

Working Paper N° 492/2017 January 2017

Luc Renneboog Cara Vansteenkiste

© Luc Renneboog and Cara Vansteenkiste 2017. All rights reserved. Short sections of text, not to exceed two paragraphs, may be quoted without explicit permission provided that full credit, including © notice, is given to the source.

Electronic copy available at: https://ssrn.com/abstract=2896653

Abstract

This paper provides an exhaustive literature review of the motives for public-to-private LBO transactions. First, the paper develops the theoretical framework for the potential sources of value creation from going private: a distinction is made between the reduction in shareholder-related agency costs, stakeholder wealth transfers, tax benefits, transaction costs savings, takeover defense strategies, and corporate undervaluation. The paper then reviews and summarizes how these theories have been empirically verified in the four different strands of literature in LBO research. These strands of literature are categorized by phase in the LBO transaction: Intent (of a buyout), Impact (of the LBO on the various stakeholders), Process (of restructuring after the leveraged buyout) and Duration (of retaining the private status). Then, the paper shows that in the first half of the 2000s, a public-to-private LBO wave re-emerged in the US, UK and Continental Europe, whose value vastly exceeds that of the 1980s US LBO wave. Finally, the paper provides suggestions for further research.

Keywords: Public-to-private transactions, Going-private deals, Private equity, Management buyout, Leveraged buyout, Management buyin, MBO, LBO, reverse LBO

JEL Classifications: G3, G32, G34, G38

Luc Renneboog* Professor of Corporate Finance Tilburg University, School of Economics and Management PO Box 90153 5000 LE Tilburg, The Netherlands phone: +31 13 466 8210, fax: +31 13 466 2875 e-mail: Luc.Renneboog@uvt.nl

Cara Vansteenkiste PhD Student Tilburg University, School of Economics and Management PO Box 90153 5000 LE Tilburg, The Netherlands e-mail: c.vansteenkiste@uvt.nl

*Corresponding Author

Leveraged Buyouts: An Overview of the Literature

Luc Renneboog *

Tilburg University and ECGI

and

Cara Vansteenkiste

Tilburg University

Abstract: This paper provides an exhaustive literature review of the motives for public-to-private LBO transactions. First, the paper develops the theoretical framework for the potential sources of value creation from going private: a distinction is made between the reduction in shareholder-related agency costs, stakeholder wealth transfers, tax benefits, transaction costs savings, takeover defense strategies, and corporate undervaluation. The paper then reviews and summarizes how these theories have been empirically verified in the four different strands of literature in LBO research. These strands of literature are categorized by phase in the LBO transaction: Intent (of a buyout), Impact (of the LBO on the various stakeholders), Process (of restructuring after the leveraged buyout) and Duration (of retaining the private status). Then, the paper shows that in the first half of the 2000s, a public-to-private LBO wave re-emerged in the US, UK and Continental Europe, whose value vastly exceeds that of the 1980s US LBO wave. Finally, the paper provides suggestions for further research.

Keywords: Public-to-private transactions, Going-private deals, Private equity, Management buyout, Leveraged buyout, Management buyin, MBO, LBO, reverse LBO. JEL codes: G3, G32, G34, G38.

^{*} Corresponding author: Luc Renneboog, Tilburg University, PO Box 90153, 5000 LE Tilburg, the Netherlands, tel: 0031 13 466 8210, Luc.Renneboog@UvT.nl

Leveraged Buyouts: An Overview of the Literature

1. Introduction

The public corporation is often believed to have important advantages over its private counterpart. A stock market listing enables firms to raise funds in public capital markets, increases the share liquidity for investors, allows founders and entrepreneurs to diversify their wealth, and facilitates the use of options in remuneration packages. Also, the higher degree of visibility and media exposure of public firms can be an effective tool in the marketing of the company. On the personal level, founders and managers of public corporations generally enjoy more prestige. However, the publicly quoted company with dispersed ownership may suffer from too high a degree of managerial discretion resulting from a lack of monitoring which may lead to 'empire building' at the detriment of shareholder value. One way of refocusing the firm on shareholder value creation is the leveraged buyout (LBO), in which an acquirer takes control of the firm in a transaction financed largely by funds borrowed against the target's assets and/or cash flows.

This type of transaction - labelled 'bootstrapping acquisition' (Gilhully (1999)) during its infancy in the 1960s - was aggressively promoted in the 1970s by Wall Street practitioners such as Jerome Kohlberg, Jr. During the 1980s, LBOs grew dramatically in the US, which gradually spilled over to the UK. Between 1979 and 1989, the market capitalization of public-to-private (PTP) transactions in the US alone was in excess of \$250 billion (Opler and Titman (1993)). This PTP trend was not just limited to the smaller public companies. For instance, in 1989, the LBO-boutique Kohlberg, Kravis and Roberts (KKR) took over and delisted RJR Nabisco in a deal valued at \$25 billion. Apparently, executives, financiers and investors see the private firm as a strong alternative to the public corporation such that some even predicted the "eclipse of the public corporation" (Jensen (1989: 61)).

The sources of wealth gains from PTP transactions have been a focal point of academic research. While the critics of going-private transactions have continuously emphasized tax advantages and the expropriation of non-equity stakeholders as the main sources of wealth gains from going private, systematic research on PTP transactions does not agree. Other potential sources of wealth gains are stronger incentive alignment with a focus on performance and value, the reduction in wasting corporate resources, and improved monitoring capabilities embedded in the governance structure of an LBO. In addition, going private eliminates the costs associated with maintaining a stock market listing, but may also be motivated by a defensive strategy against hostile takeovers. Finally, going private may simply constitute a monetization of an undervalued asset.

The beginning of the 2000s saw a new wave of PTP transactions in the US, UK, and Continental Europe, fueled by cheap debt in the CDO markets. Despite vastly exceeding the 1980s LBO wave in value terms, it came to a halt with the demise of the securitized debt markets at the end of 2007.

The strong increase in the number of deals and average deal value and the fact that past LBO research was limited in scope (given the focus on the US and on the 1980s) call for further research. To facilitate the development of a new research agenda, we analyze the motives to take public firms private and provide a structured overview of the empirical research performed in this area. We examine which types of firms go private and what are the determinants of takeover premiums in LBO transactions. We also investigate whether the post-transaction value creation as well as the duration of private status can be explained by the above mentioned potential value drivers. We answer the questions whether or not PTP transactions lead to superior organization forms compared to public firms, and whether going private is a shock therapy to restructure firms, which generates both strong short and long-term returns. Finally, the paper documents the trends and drivers of global LBO activity in the 1980s, 1990s, and subsequent decades.

The paper is organized as follows. Section 2 briefly dwells on the different types of leveraged buyouts and going-private transactions. Section 3 discusses the theoretical considerations underlying the sources of wealth gains from going private deals. Section 4 focuses on the four main strands of the literature (namely, on the Intent to do an LBO, on the Impact of the LBO measured by changes in the share price returns, on the LBO Process or on how the firm is restructured in the post-LBO stage, and on the Duration of being a private firm) and on which of the eight motives are empirically upheld in each strand of the literature. Section 5 explains the drivers behind the observed LBO waves that emerged over the past 35 years. Section 6 lines out a future research agenda.

2 Definitions and taxonomy of leveraged buyout transactions

When a listed company is acquired by a non-strategic buyer and subsequently delisted, the transaction is referred to as a PTP or a going-private transaction.¹ As virtually all such transactions are financed by borrowing substantially beyond the industry average, they are called leveraged buyouts (LBOs) or Highly-Leveraged Transactions (HLTs) – an overview of the different types of LBOs is given in Table 1. In fact, LBOs comprise not only PTP transactions but also non-listed firms that undergo a similarly leveraged acquisition. Due to better data availability, recent research is increasingly able to investigate not only PTP LBO transactions, but also these private buyout transactions. However, in line with the scope of this paper, we will focus on PTP LBO deals and use the terms LBO and PTP transaction interchangeably. In the empirical US and UK literature, LBOs have historically been confined to going-private transactions and including private LBO deals would exceed the scope of this paper. We will state explicitly when a cited paper refers to the wider definition of LBOs (going beyond the PTP transactions).

Four categories of LBOs are generally recognized in the academic literature. To date, managementled transactions comprise the majority of PTP activity. When the incumbent management team takes over the

¹ The European Private Equity and Venture Capital Association (EVCA) defines public-to-private transactions as follows: 'a transaction involving an offer for the entire share capital of a listed target company by a new company – Newco – and the subsequent re-registration of that listed target company as a private company. The shareholders of Newco usually comprise members of the target company's management and private-equity providers. Additional financing for the offer is normally provided by other debt providers.'

firm (frequently backed by private-equity investors), the LBO is called a management buyout or MBO. When an outside management team acquires the firm and takes it private, we refer to this transaction as a management buyin (MBI). The fact that an outside management team does not have the same level of private information as the incumbent managers in MBOs, makes MBIs a completely different type of deal. An outside management team will generally target firms where the incumbent management cannot or does not want to realize the full potential of corporate value, which entails that MBIs are more frequently hostile transactions (Robbie and Wright (1995)). A deal in which the bidding team comprises members of the incumbent management team and new, externally hired managers is sometimes referred as a buyinmanagement buyout (BIMBO).

When the new owners of a delisted firm are solely institutional investors or private-equity firms, one tends to refer to these transactions as institutional buyouts (IBOs) which are sometimes also called Bought Deals or Finance Purchases. In some IBOs, the continuing effort of the management team is central to the success of the offer, while in other cases the management team is removed. For the typical IBO in which management stays on, it is customary to reward managerial performance with equity stakes in the new private firm via so-called equity ratchets² (Wright, Thompson, Chiplin and Robbie (1991)). In terms of equity ownership, what separates MBOs from IBOs is whether the management team has gained its equity interest through being part of the bidding group (in case of an MBO) or as a component of a remuneration package (in case of an IBO). As the incumbent management in an IBO does not negotiate on behalf of the bidding group, IBOs do not spark the same controversy as MBOs.³

[Insert Table 1 about here]

After holding their investment for some time, private-equity investors can opt to exit their investment through a secondary initial public offering (SIPO). Firms that were previously taken private and subsequently reobtain public status are referred to as reverse LBO (RLBOs). Other means of exiting their investment are trade sales or secondary buyouts, a detailed discussion of which is beyond the scope of this paper.

3. What motivates public-to-private transactions?

Essentially, there are several sources of wealth gains that may motivate the going-private decision: the reduction of shareholder-related agency costs (due to incentive realignment, control concentration or free cash flow (FCF) reasons), wealth transfers from bondholders or other stakeholders, tax benefits, transaction costs reduction, takeover defense strategies and corporate undervaluation. In this section, we detail these motives and relate whether these reasons have been sustained in previous research.

3.1 Shareholder-related agency costs hypotheses

² This is an incentive device that enables management in a post-buyout firm to increase its equity holdings upon meeting specified performance targets.

³ Schadler and Karns (1990) point out the conflicts of interest of the incumbent managers in an MBO.

In this particular case, the central dilemma of the Principal-Agent model (see Sappington (1991) for a general discussion of incentive problems in Principal-Agent models) is how to get the manager (the agent) of a company to act in the best interest of the shareholder of the company (the principal) when the agent has diverging interests from the principal's and an informational advantage. Agency theory (Jensen and Meckling (1976)) conjectures that the manager of a privately owned company or a listed firm with a major blockholder will be more prone to act in the best interest of the shareholder than the manager of a listed company with a dissipated ownership structure. Three hypotheses underlie this claim: the incentive realignment hypothesis, the control hypothesis, and the (FCF) hypothesis.

3.1.1. Incentive realignment hypothesis

The insights of Adam Smith (1776) and Berle and Means (1932) on the divergence of interests between managers and stockholders in a joint stock company are formalized by Jensen and Meckling (1976). In this model, when the manager sells off a portion of the residual claims to outsiders, the marginal costs of non-pecuniary⁴ benefits decrease as (s)he will bear only a fraction of those costs. As a result, the manager increases his (or her) private benefits (a behavioral pattern called 'shirking') which decreases the firm's value for the principal. Private-equity firms rely on various mechanisms to reward key managers for good performance when they undertake a PTP transactions (for a detailed review, see Fenn, Liang, and Prowse (1995)). These private-equity firms (the principal) try to re-align the interests of the managers (the agents) with theirs. Equity ownership is one straightforward way of doing so. For instance, Kaplan (1989a) reports a median increase in equity ownership of 4.41% for the two top officers and of 9.96% for the other managers in MBOs. This is supported in a more recent study on LBOs from 1996 to 2004, which documents a median increase of 5.4% in equity ownership for the CEO and an increase of 16% for the management team taken together (Kaplan and Stromberg (2009)). For the UK, Acharya et al. (2009) similarly report that the median CEO receives 3% of equity, with the management team as a whole receiving 15% of equity.

The incentive realignment hypothesis states that shareholder wealth gains from going private largely result from a system of incentives providing more rewards for managers acting in line with the investors' interests.

The effects of the incentive realignment hypothesis at higher levels of managerial ownership are contested because entrenchment effects (Morck, Shleifer and Vishny (1988) and McConnell and Servaes (1990)) may render management - even in the wake of poor performance - immune to board restructuring and may delay corporate restructuring (Franks, Mayer and Renneboog, 2001).

⁴ These non-pecuniary (also called non-marketable perquisites or private) benefits are not transferable and are investorspecific. Possible benefits could be the reputation or 'psychic' value of being in control (Aghion and Bolton (1992), salary, and value expropriated from shareholders (Dyck and Zingales (2004), e.g. through the use of corporate jets (Edgerton, 2012) or acquiring large and costly mansions and estates (Liu and Yermack, 2012)).

3.1.2. Free cash flow hypothesis

Jensen (1986: 323) defines FCF as "cash flow in excess of that required to fund all projects that have positive net present value (NPV) when discounted at a relevant cost of capital". Using empirical results on executive remuneration and corporate performance documented by Murphy (1985), Jensen argues that managers have incentives to retain resources and grow the firm beyond its optimal size - the so-called "empire building" - which is in direct conflict with the interests of the shareholders.⁵ By exchanging debt for equity through higher leverage in an LBO, managers credibly "bond their promise" to pay out future cash flows rather than retaining them to invest them in negative NPV projects (Jensen (1986)). At the same time, the risk of default attached to the capital restructuring via LBOs increases the downside risk for managers (e.g. losing their jobs) who do not act in the best interest of the principal.

Thus, the free cash flow hypothesis suggests that the shareholder wealth gains from going private are largely the result of debt-induced mechanisms forcing managers to pay out free cash flows.

However, relying on debt to motivate managers may bring about significant agency costs of debt (e.g., an asset-substitution problem (Calcagno and Renneboog (2007)).

3.1.3. Control hypothesis

Easterbrook and Fischel (1983) and Grossman and Hart (1988:176) explain why individual shareholders in corporations with a dispersed shareholder base may underinvest in monitoring activities (the so-called free-rider problem). After an LBO, the equity ownership of a company is highly concentrated, giving the investors (the principal) a stronger incentive and more information to invest in monitoring management (Maug (1998) and Admati, Pleiderer and Zechner (1994)). Furthermore, judging from the viability and success of buyout specialists, DeAngelo, DeAngelo and Rice (1984) argue that these third party investors may have a comparative advantage in the monitoring task⁶. Altogether, this means that LBOs may create value by resolving the free-rider problem on the monitoring of management (the agent). Subsequent to the transaction, the control function of the investors may not only be more intensive, but also of higher quality.

The control hypothesis suggests that shareholder wealth gains from going private largely result from an improved monitoring system imposed on the management team.

While the literature on agency cost theory predicts these three distinct sources of wealth gains for LBOs, it may be difficult in practice to distinguish between these hypotheses. Lowenstein (1985) best explains it with the carrot-and-stick theory: the carrot represents the increased managerial share ownership allowing managers to reap more of the benefits from their efforts (incentive realignment hypothesis). The stick appears when the default risk of high leverage "forces the managers to efficiently run the company to

⁵ This problem is most severe in cash generating industries with low growth prospects, as exemplified by the US oil industry in the late 1970s (Jensen (1986)) or the life insurance industry in the 1990s (Wells et al. (1995)).

⁶ For a review of the mechanisms by which control can be exerted, please review Fenn et al. (1995: 33).

avoid default" (Cotter and Peck (2001:102)) and pay out FCFs in servicing the debt (FCF hypothesis). The control hypothesis states that private-equity firms can step in for corrective action at any point in time, also when bankruptcy is not imminent.

3.2 Hypotheses related to wealth transfers from bondholders and other stakeholders

3.2.1. Wealth transfers from bondholders

There are three main mechanisms through which a firm can transfer wealth from bondholders to shareholders: by (i) an unexpected increase in the risk of investment projects, (ii) (large increases in) dividend payments, or (iii) an unexpected issue of debt of higher or equal seniority or shorter maturity. All these elements can cause wealth expropriation of specific stakeholders. In a going-private transaction, the third mechanism in particular can lead to substantial bondholder wealth expropriation.⁷

The bondholder wealth transfer hypothesis suggests that shareholder wealth gains from going private result from the expropriation of pre-transaction bondholders.

[Insert Table 2 about here]

Empirical research provides some evidence of wealth expropriation, mainly for those bondholders who are not protected by covenants (see Table 2). Marais, Schipper, and Smith. (1989), Amihud (1989) and Weinstein (1983) do not find negative abnormal bond returns but document that going-private transactions are followed by 'pervasive' debt downgrades by Moody's. Travlos and Cornett (1993) find a statistically significant bondholder loss of 1.08%, while Warga and Welch (1993) confirm significant bondholder loss of 1.08%, while Warga and Welch (1993) confirm significant bondholder loss of 1.08% in the 1985-1989 periods. Asquith and Wizman (1990) report significant losses of 1.1% for unprotected corporate bonds around the buyout, whereas bonds protected by covenants against leverage increases or against reductions in net worth through mergers experience abnormal gains. Correspondingly, Cook, Easterwood and Martin (1992) find that bondholder losses are sensitive to the presence of restrictive covenants. Billett, Jiang, and Lie (2008) confirm, using a sample of LBOs from 1980 to 2006, that bondholders protected by change-in-control covenants do indeed earn positive returns, but that - although protective covenants have become gradually more widely adopted since the end of the 1980s - unprotected bondholders experience losses. Still, Amihud (1989) explains that the wealth transfer does not

⁷ Allowing systematic risk to vary in a manner consistent with the Black-Scholes-Merton option model framework, Weinstein (1983) presents a more formal bond beta model. The sensitivity of bond returns to the capital structure confirms the conjectured increase in risk for bondholders in case of an unexpected increase in leverage. This finding is empirically confirmed by Masulis (1980), who documents negative bondholder returns in debt-for-equity exchange offers. The bondholder wealth transfer hypothesis then dictates that this increases risk, leads to debtholder wealth losses and constitutes a wealth transfer to equity holders.

represent a loss for bondholders, but is rather a recuperation of the protection, which was greater than originally contracted for.⁸

3.2.2. Wealth transfers from other stakeholders

The empirical literature has paid much less attention to wealth transfers other than those related to bondholders. Shleifer and Summers (1988) pose that new investors in hostile takeovers can break the implicit contracts between the firm and stakeholders (in particular the employees by reducing employment and wages). Nevertheless, Weston et al. (1998) note that such hostility against employees is not observed in PTP transactions, although there is some evidence of falls in employment and wages after adjustment for industry effects in both the US and the UK (Kaplan (1989a), Smith (1990), Harris, Siegel and Wright (2005), Davis, Haltiwanger, Handley, Jarmin, Lerner, and Miranda (2014)).

The wealth transfer hypothesis suggests that shareholder wealth gains from going private result from the expropriation of pre-transaction stakeholders such as employees and suppliers.

3.3 Tax benefit hypothesis

As the vast majority of PTP transactions take place with a substantial increase in leverage, the increase in interest deductions may constitute an important source of wealth gains (Lowenstein (1985)), depending on the fiscal regime and marginal tax rates. Tax deductibility of the interest on the new loans creates a major tax shield increasing the pre-transaction (or pre-recapitalization) value. For the period 1980 to 1986, Kaplan (1989b) estimates the tax benefits of US PTP transactions to be between 21% and 72% of the premium paid to shareholders to take the company private.⁹ Kaplan (1989b: 613) adds that 'a public company arguably could obtain many of the tax benefits without going private'.

In short, the tax benefit hypothesis states that shareholder wealth gains from going private result from tax benefits associated with the financial structure underlying the transaction.

Still, in spite of the apparent advantages of high leverage in LBOs, it is questionable whether it constitutes a true motive to go private; in a competitive market for corporate control, the predictable and obtainable tax benefits will be appropriated by pre-buyout investors (Kaplan (1989b)), leaving no tax-related

⁸ For a detailed overview of this literature on bond wealth effects: see Renneboog and Szilagyi (2008). In a recent paper on the more general context of takeovers, Renneboog, Szilagyi, and Vansteenkiste (2017) show that bond returns respond to cross-border acquisitions where the target and bidding firms are located in countries with different creditor protection and claims enforcement.

⁹ These calculations assume that the debt is repaid in 8 years, that the buyout company can generate sufficient taxable income, that the marginal tax rate is applied (excluding ESOP tax deductions) and that asset step-ups are effectuated. (Other sources that could generate extra taxes for the treasury as result of a leveraged going-private transaction are mentioned in Jensen, Kaplan and Stiglin (1989)).

incentives for the post-buyout investors to take a company private.¹⁰ Moreover, LBOs in the 1990s and 2000s were less levered than their 1980s counterparts, limiting the wealth gains from tax benefits.

3.4 Transaction costs hypothesis

DeAngelo et al. (1984) remark that the costs of maintaining a stock exchange listing are very high. From the proxy statements of, for example, Barbara Lynn Stores Inc., they infer that the costs of public ownership, registration, listing and other stockholder servicing costs, are about \$100,000 per annum. Perpetuity-capitalized at a 10% discount rate¹¹, this implies a one million dollar value increase from going private. Other US estimates of servicing costs mentioned in their paper range from \$30,000 to \$200,000, excluding management time. For the UK, Benoit (1999) reports that for UK quoted firms, the fees paid to stockbrokers, registrars, lawyers, merchant bankers and financial PR companies, as well as the stock exchange fee and the auditing, printing and distribution of accounts amount to £250,000. Some UK CEOs estimate the City-associated costs to be even higher, between £400,000 and £1,000,000.¹² Given the high costs of maintaining a stock exchange listing, the benefits of remaining public may not outweigh the costs. Mehran and Peristiani (2010)'s financial visibility hypothesis proposes that firms choose to go private because they fail to attract recognition by investors or analysts and thus are unable to reap the benefits of a public listing.

In short, the transaction costs hypothesis suggests that shareholder wealth gains from going private result from the elimination of the direct and indirect costs associated with a listing on the stock exchange.

3.5 Takeover defense hypothesis

Lowenstein (1985:743) reports that some corporations have gone private via an MBO "as a final defensive measure against a hostile shareholder or tender offer", an observation which supports the theoretical arguments set out by Michel and Shaked (1986). Singh (1990) confirms that US MBOs were under significantly more takeover pressure prior to the MBO than a sample of matched firms. Afraid of losing their jobs when the hostile suitor takes control¹³, the management may decide to take the company private. Therefore, the takeover defense hypothesis suggests that the premiums in PTPs reflect the fact that the management team may intend to buy out the other shareholders in order to insulate itself from an unsolicited takeover.

In short, the takeover defense hypothesis suggests that shareholder wealth gains from going private result from the management's willingness to pay a high premium to buy out the other shareholders in order to retain control.

¹⁰ Renneboog et al. (2007), however, do not find any relation between the premium paid in an LBO and the expected tax shields.

¹¹ The discount rate is calculated based on the CAPM with the following parameters: a risk-free rate of 5% (current 3month US T-bill rate from Bloomberg), a long-term market risk premium of 5% (Copeland et al. (2000)) and a beta of 1 (beta of the market).

¹² All UK numbers are from The Financial Times of August 31, 1999.

¹³ Franks and Mayer (1996) show that over a period of 2 years subsequent to a takeover in the UK, virtually all board members of the target firm left the merged firm.

3.6 Undervaluation hypothesis

As a firm is a portfolio of projects (Kieschnick (1987)), there may be asymmetric information between the management and outsiders about the maximum value that can be realized with the assets in place (Ross (1977) and Lehn, Netter and Poulsen (1990)). It is possible that the management, which has superior inside information, realizes that the share price is undervalued in relation to the true potential of the firm. This problem may be exacerbated when listed corporations, especially smaller ones, find it troublesome to use the equity market to fund expansion, as it may be difficult to attract the interest of institutional shareholders, analysts, and fund managers.

Lowenstein (1985) argues that when the management is the acquiring party, it may employ specific accounting and finance techniques to depress the pre-announcement share price (Schadler and Karns (1990)). By manipulating dividends, manipulating balance sheets through asset revaluation, refusing to meet with security analysts or even deliberately depressing earnings, managers can use the information asymmetry to their advantage prior to an MBO. Harlow and Howe (1993) and Kaestner and Liu (1996) find that MBOs are preceded by significant abnormal buying of company shares by insiders, whereas outsider-induced buyouts are not, confirming that pre-buyout insider trading is associated with private managerial information. However, managers in MBOs also have a positive earnings management incentive, as this may increase their ability to obtain MBO financing from external parties and obtain that financing at a lower price (Fischer and Louis (2008) and Linck et al. (2013)).

The undervaluation hypothesis suggests that shareholder wealth gains from going private result from the fact that the assets are undervalued (in the eyes of the acquiring party)

An overview of the hypotheses as well as the seminal papers of the theories discussed above are presented in Table 3.

[Insert Table 3 about here]

4. Four strands in the empirical public-to-private literature

The collective literature on PTP transactions and leveraged buyouts can generally be classified into four strands. Each strand corresponds to a phase in the buyout process, and requires different econometric methodologies to investigate the sources of wealth creation from LBOs. Figure 1 presents this classification and depicts the research methods generally used to study each phase of the going-private process. The literature related to the phase of *intent* describes the characteristics of firms prior to their decision to go private and compares these characteristics to those of firms that remain publicly quoted. A discriminant analysis or likelihood model is usually employed to measure the probability that a firm will go private. A (tender) offer for the shares outstanding terminates the phase of intent.

The second strand of the empirical literature measures the *impact* of such an offer and is estimated by analyzing the immediate stock price reaction (cumulative abnormal return) or the premium paid to pretransaction shareholders. Once a company is taken private, the literature on the *process* phase investigates the post-buyout process of wealth creation, by means of quantitative or case study methodologies. If, and when, the investor decides to end the companies' private status through an exit (e.g. via a secondary initial public offering or SIPO), hazard or duration analysis can be performed to examine the longevity of private ownership and its determinants. This constitutes the fourth strand of literature, here defined as the *duration* literature. We examine which of the eight hypotheses of Section 3 are empirically upheld in each of the four strands of this vast body of literature.

[Insert Figure 1 about here]

4.1 First Strand: Intent

4.1.1. Methodological issues

To identify the variables that distinguish best between LBOs and non-LBOs, discriminant analysis (DA) is traditionally the commonly used methodology in this strand of the literature. DA consists of finding a transform, which gives the maximum ratio of the difference between a pair of group multivariate means to the multivariate variance within the two groups. Accordingly, an attempt is made to delineate groups based upon maximizing between-group variance while minimizing within-group variance. To predict group membership (LBO versus no LBO) from a set of predictors, often called the 'training set', likelihood models like logit and probit analysis are also frequently used. A difficulty in applying these models is that firms that are good candidates for a leveraged buyout are usually also good candidates for financial restructuring through a leveraged recapitalization. To predict membership of various types of LBOs (pure MBOs, private equity (PE)-backed deals, etc.) versus remaining listed, a multinomial logistic regression can be used which generalizes logit and probit models to problems with multiple classes. Lastly, Cox's proportional hazard model can be used to determine the probability that a firm will go private over its lifetime, based on its initial firm characteristics and their development over time.

4.1.2. Empirical results

In this section, we provide an overview of the empirical literature on the pre-transaction characteristics of firms going private.

Empirical results on shareholder-related agency costs, tax benefits, takeover defenses, undervaluation, bondholder expropriation, and transaction costs.

Maupin, Bidwell and Ortegren (1984) examine whether it is possible to separate ex ante those firms that engage in an MBO from those that remain public. First, their discriminant analysis shows that the 63 formerly listed companies are systematically associated with high managerial shareholdings prior to the PTP transaction (which took place in 1972-83). This is somewhat inconsistent with the incentive

realignment hypothesis, as one would expect that in firms with stronger managerial ownership the agency costs of equity are smaller and that there are hence smaller gains from going private. Secondly, formerly quoted firms have a more stable cash flow stream than their counterparts that remain public. Thirdly, a systematically lower price-to-book ratio in the buyout sample suggests that undervaluation may be a prime motivation for going private. Finally, a significantly higher dividend yield for the buyout firms confirms the concentration of going-private transactions in mature industries but casts doubt on the FCF hypothesis (Renneboog and Szilagyi, 2017).

For a sample of 102 MBOs over the period 1981-85, Kieschnick (1989) finds strong support for the undervaluation hypothesis, while the data corroborate neither the FCF nor the transaction cost hypotheses. Judging that tax benefits could be retrieved by any potential buyer, he discards taxation as a factor driving MBOs. In contrast, Lehn and Poulsen (1989) find opposite results for a sample of US going-private transactions over largely the same period (1980-87)¹⁴: they support the FCF hypothesis. In addition, takeover speculation and the presence of competing bidders are significantly positively related to the likelihood of going private, which may be interpreted as support for the takeover defense hypothesis. Furthermore, as outsiders are not expected to possess the same level of superior (private) information as insiders, the authors interpret this finding as unsupportive of the undervaluation hypothesis.

Several studies re-examine Lehn and Poulsen's (1989) dataset while performing a more sophisticated analysis. For instance, Kieschnick (1998) documents that, accounting for the influence of the Lehn and Poulsen sampling procedure on the control sample, for outliers and for misspecified variables, the data fail to support the FCF hypothesis. He claims that the potential for tax bill reductions and firm size are the significant variables, as is the earlier takeover interest.

Firms that go private can be classified into two different groups based on pre-transaction managerial ownership. Halpern, Kieschnick and Rotenberg (1999) find that firms with low pre-transaction managerial shareholdings experience more prior takeover interest and exhibit lower leverage than their counterparts that remain public. In contrast, firms with high pre-transaction managerial control concentration have higher levels of leverage and poorer ex ante stock price performance than the matched firms that remain listed. The results show a positive relation between the propensity to go private and the managerial shareholdings for firms with higher levels of director ownership, which is inconsistent with the incentive realignment hypothesis. For either subgroup, they refute the FCF hypothesis as a determinant for going private. In a study of 21 reverse LBOs, Kosedag and Lane (2002) find no support for the FCF hypothesis either. However, the likelihood of going private is positively related to the potential for tax savings.

A more recent study over the period 1980-2006 by Billett et al. (2008) compares LBOs in the 1980s wave to those in the 2000s wave. They find that the FCF and the undervaluation hypothesis were more profound in the 1980s compared to more recent LBOs. Moreover, change-in-control covenants protecting bondholders against wealth expropriation have become commonplace relative to the 1980s, but firms that

¹⁴ Both studies prefer a maximum-likelihood logit framework as discriminant analysis estimators are not consistent when the data do not follow a multivariate normal distribution.

issued bonds lacking this covenant protection are twice as likely to be involved in an LBO. This indicates that bondholder expropriation is an important consideration in the process of choosing LBO targets in the second LBO wave.

Mehran and Peristiani (2010) also investigate the second LBO wave using a sample of US PTPs from 1990 to 2007. In addition to the FCF hypothesis, they find that an important determinant in the decision to go private in this second LBO wave was the failure to attract market visibility. They report that firms that went private were mainly young firms with declining growth in analyst coverage, declining institutional ownership, and low stock turnover. Related to the transaction cost hypothesis, the benefits of public ownership did not outweigh the high costs associated with a public listing for these firms. These results are supported by Bharath and Dittmar (2010) who track a sample of 1,377 US firms from IPO to LBO over the period 1980 to 2004, and find that firms are more likely to go private when they have less analyst coverage and lower institutional ownership. In addition, they stress the importance of liquidity and access to capital as a public firm, as firms in PTPs are less liquid and less financially constrained relative to their peers that remain public. Importantly, they find that many of these firm characteristics were already apparent at the time of the IPO. They also find support for the FCF hypothesis, but only in the 1980s LBO wave.

The target CEO's retirement preferences - which are not necessarily in the best interest of shareholders – may drive LBOs, according to Jenter and Lewellen (2015) who report a frequency of LBOs of 12% in targets run by retirement-age CEOs (aged 67 or older), relative to 7% in targets run by CEOs aged 59 to 63.

One of the first systematic UK studies into the likelihood of going private is made by Weir, Laing and Wright (2005a) who examine incentive effects, monitoring mechanisms and the role of the takeover threat by the market for corporate control for a sample of 95 PTP transactions completed between 1998 and 2000. They compare these transactions to a control sample created on the basis of choice-based sampling for size and industry and reach conclusions that support the incentive realignment and control hypotheses, but refute the takeover defense hypothesis. Furthermore, no supportive evidence is found for the FCF hypothesis or the accounting underperformance hypothesis, although the buyout firms do exhibit lower growth opportunities. Contrary to US evidence, the potential for tax savings does not seem to play a role in the choice to go private in the UK. In a follow-up study, Weir et al. (2005b) test for the undervaluation hypothesis. They document that firms going private were experiencing falling market values in the year before going private, while the control sample firms had rising market values. Controlling for other motivations, this perceived undervaluation is a statistically significant determinant of the decision to go private. It is however important to take into account that some buyouts, and MBOs in particular, may be subject to downwards earnings and stock price manipulation (Perry and Williams (1994) and Mao and Renneboog (2015)).

Fidrmuc, Palandri, Roosenboom, and Van Dijk (2013) distinguish between pure MBOs and PEbacked MBOs for a sample of 129 UK PTPs completed over the period 1997-2003. They find that management opts for a pure MBO rather than a PE-backed deal when financing constraints are relatively low, i.e. when the firm is undervalued, has higher cash levels, is less financially visible, and has higher levels of managerial ownership. However, both types of PTPs support the takeover defense.

Other empirical work

Ippolito and James (1992) observe that there is a significant increase in pension terminations following PTP transactions. This termination rate more than doubles for the sample firms around and after the going-private announcement, relative to firms that remain publicly quoted. Yet, the data do not provide sufficient evidence to support the wealth transfer hypothesis as described by Shleifer and Summers (1988). Likewise, the results remain inconclusive about the efficiency-improving role of going private.

Opler and Titman (1993) remark that little attention has been paid to the role of financial distress in the decision to go private. Using a sample of going-private transactions that spans the 1980s, they find strong significant evidence that the costs of potential financial distress deter firms from going private in a leveraged transaction. This leads them to conclude that "debt financing is crucial for realizing the gains from going private", while discarding the idea that this is due to the tax benefits of debt usage. The authors also find strong support for the FCF hypothesis. Weir, Laing, Wright, and Burrows (2004) investigate whether or not those US conclusions are also valid for the UK. They find no evidence that potential financial distress deters PTP transactions. On the contrary, firms that go private have more collateralized assets than firms that remain public. They also examine the role of PE provides and state that these investors are more interested in participating in diversified firms with higher growth prospects.

[Insert Table 4 about here]

4.1.3. Synthesis: Intent

To conclude, Table 4 shows that the tax hypothesis was well supported in the 1980s US literature, but lacks support in more recent US-based studies. The fact that firms with greater tax shields are more likely to go private does not necessarily mean that the size of a tax shield is an important determinant, as it is straightforward to predict the tax benefits of an LBO such that the pre-transaction shareholders are able to fully appropriate this tax benefit (Kaplan (1989b)). It may therefore not be a motive for the parties initiating the LBO or MBO. Moreover, LBOs in the most recent LBO wave were less levered than their 1980s counterparts, casting further doubt on the tax hypothesis as the main incentive for going private. Out of all agency-related hypotheses, the FCF hypothesis receives most support, especially in more recent studies. However, FCF incentives have become less important drivers, as improvements in corporate governance in the 1990s have diminished their importance in the second LBO wave relative to LBOs in the 1980s. The second LBO wave appears driven by the trade-off between transaction costs and financial visibility, and the presence of bond covenants. Going-private decisions in the US in the 1980s were also frequently motivated by anti-takeover defense strategies, but this motive has weakened over time, as more recent evidence appears more mixed. In contrast, the undervaluation hypothesis found mixed support in the 1980s, but evidence from the second LBO wave is stronger, with undervaluation being especially important in pure MBOs.

4.2 Second Strand: Impact

If leveraged and management buyouts are associated with value creation, then who is the receiver of these benefits? The wealth effects of going-private transactions have been empirically investigated for several groups of stakeholders: a growing strand of literature has focused on the returns generated by PE funds for their investors, but the majority of the empirical literature has focused on those of the pre-buyout (selling) shareholders. As not all PTP buyouts involve PE investors, we limit our overview to the latter group of studies.

4.2.1. Methodological issues

Essentially, there are two ways to measure the shareholder wealth effects in PTP research, namely abnormal return estimation and premiums analysis (see Renneboog, Simons and Wright (2007) for the methodological discussion). In this section, the econometric issues with both approaches will be discussed, along with the empirical results.

Cumulative abnormal returns (CARs) are calculated to measure the information effect of an event on the market value of a firm. They compare the expected return, based on the CAPM, to the return observed once the information is released. Table 5 presents the results of event studies in going-private research. The principal period of study has been the 1980s and virtually all samples cover the US or the UK. The typical abnormal return at the announcement of an MBO or LBO appears to be around 20%, with most of the buyout information generally incorporated in the share price from one day before until one day after the event date. This 20% abnormal return seems to be rather low compared to the 25%-30% range for tender offers and mergers.¹⁵ In the second LBO wave, both premium and abnormal returns decline. The smaller wealth gains result from more conservative pricing, improved corporate governance in public firms, the popularity of club deals (deals which involve two or more institutional investors, usually private equity firms), and the prevalence of covenants to protect bondholders.

[Insert Table 5 about here]

Renneboog et al. (2007) point out an important measurement problem of abnormal returns in LBO research: LBO CARs may be cross-sectionally incomparable, due to the non-uniformity of the information release underlying the stock-price reaction. Two subsamples of firms going private can be distinguished: for the first one, investors immediately know that the type of deal is a leveraged PTP of the type MBO, MBI or IBO. For the second subsample, information reaches the market in two stages: there is an initial notification of a takeover deal¹⁶ (event 1), but the announcement disclosing the deal type (an LBO, MBO,...) only follows

¹⁵ For an overview of abnormal returns around mergers and acquisitions, see Martynova and Renneboog (2008).

¹⁶ E.g., the UK City Code requires firms to disclose takeover negotiations when there are rumours, speculation, or an untoward price movement in the shares, if it can reasonably be determined to be caused by the bidders actions. Typically,

later (event 2). Some earlier research has taken the second date as the event date, but the results from this approach are strongly biased due to the fact that the initial announcement (event 1) has a large effect on the share price and that the information content of event 2 should merely be regarded as a correction to the information generated by event 1.

An alternative methodology (premiums analysis) to measure the wealth effect calculates the real premium paid in the transaction. Instead of comparing the realized returns to estimated benchmark returns, this methodology measures the premium as the difference in the firm value between the final takeover share price and the pre-announcement price of the firm. This means that the premiums are measured over the full period of the going-private transaction, and therefore incorporate all relevant information (and hence do not suffer from the problems abnormal returns suffer from as described above). As Table 6 shows, the average premiums vary around 45% in the 1980s LBO wave, but they decline in the second LBO wave, varying around 30%. Renneboog et al. (2007) point out that a premiums analysis is complicated by two problems: the choice of the right pre-takeover share price, and the definition of the final takeover share price. To allow for the share price run-up in the period preceding the first announcement of takeover interest, an anticipation window of 20 up to 250 days prior to the event date is chosen. Kaplan's (1989a) LBO study on the US, and Goergen and Renneboog's (2004) and Martynova and Renneboog's (2008b) studies on European M&As both mention that the anticipation window spans approximately two months before the initial announcement. In earlier research, both the final price offered in the winning bid as well as the final share price quoted on the stock exchange before delisting have been used. The former definition is preferred as the latter only reflects the true value of the bid if shareholders sell their shares to the acquiring party through the stock exchange. However, if shareholders can accept an offer without involvement of the stock exchange (as in the UK), the last quoted share price may reflect only speculative movements.

[Insert Table 6 about here]

As can be observed from Tables 5 and 6, the short-term wealth effects measured by abnormal returns and premiums are very different. Several explanations account for this difference. First, CARs are corrected for the expected return whereas the reported average premiums are not. Second, part of the difference can also be attributed to the fact that abnormal returns which capture the market expectations of the future profits of the buyout, include the probability that a bid fails, while the premium does not. De Angelo et al. (1984) show that the withdrawal of an offer triggers a two-day abnormal loss of 8.88% (significant at the 1% level), which Marais et al. (1989) confirm.

4.2.2. Empirical results

this type of announcements does not embody more than the notification of a negotiation that 'may or may not lead to an offer for the shares of the company'.

As the empirical literature of this strand is abundant, we present the results according to the hypotheses outlined in Section 3. We also discuss the effects of bidder competition and divisional buyouts on the share prices.

Shareholder-related agency cost hypotheses

The first systematic study of the cross-sectional variation of shareholder wealth effects in goingprivate transactions was performed by DeAngelo et al. (1984). They report that the average CARs around the announcement depend on the managerial equity stake prior to the PTP transaction. In transactions where the pre-buyout management stake is at least 50%, the CARs are 20% higher than in transactions in which with the management owns smaller stakes. However, they do not find a significant difference in the premiums offered to these two types of companies. This implies a larger probability of success for firms with strong initial managerial control (more than 50%). Abnormal returns occurring at the announcement of the buyout also depend on the post-transaction equity stake held by the manager. DeAngelo et al. also report that the market reaction to the MBO announcement is higher when the management becomes the sole owner than when control is shared with a third party. Lehn and Poulsen (1989) cross-sectionally analyze the average premiums by regressing them against a set of explanatory variables that proxy for FCFs, growth prospects, size and potential tax savings. They find that the premiums depend on the level of FCFs. When partitioning the sample based on managerial ownership, the FCF variable proves insignificant for equity stakes above the median. This is consistent with the FCF hypothesis, as the agency costs are higher in the firms with low levels of managerial ownership. Kieschnick (1998) revisits the Lehn and Poulsen sample, and reaches opposite conclusions not supporting the FCF hypothesis after accounting for outliers and redefining the variables. With respect to the effects of managerial ownership, Frankfurter and Gunay (1992) demonstrate that the incentive realignment hypothesis is upheld, as the level of insiders' net divestment is a significantly positive determinant of abnormal returns. However, for firms where managers already own a large equity stake, the reunification of ownership and control is not the prime motive to go private. There appears to be a U-shaped relation between managerial equity ownership and buyout premiums for poorly performing firms (Halpern et al. (1999)).

Jointly testing the taxation, bondholder wealth transfers, asymmetric information, transaction costs and agency costs hypotheses in a cross-sectional analysis, Travlos and Cornett (1993) find that the industryadjusted Price-Earnings ratio (deemed to be an inverse proxy for agency costs) negatively affects abnormal returns. Consistent with DeAngelo et al. (1984), they find that the stock price reaction to MBO announcements is significantly higher than for third-party transactions (MBIs and IBOs).

Calculating CARs and average premiums for a sample of UK PTP transactions taking place in the period 1997-2003, Renneboog et al. (2007) find support for the incentive re-alignment hypothesis, whereas the pre-transaction FCF has no impact, as also previously observed in other UK-oriented work. However, the control hypothesis is a significant determinant of the shareholder wealth effects of going private, an effect that is especially strong in the presence of corporations as monitors.

A number of studies examine the pricing of deals in the recent LBO wave relative to the buyout wave of the 1980s. Both Oxman and Yildirim (2007) and Guo, Hotchkiss, and Song (2011) observe lower premiums and less leverage in the recent LBO wave. However, deals completed towards the end of the wave are priced higher and have riskier capital structures. The premiums are positively related to FCFs and to the current interest on long–term debt in pre-buyout firms, but better performing firms (in terms of operating margin and Tobin's Q) receive lower premiums, whereas high premiums are paid to firms that are not currently profitable but that have large growth potential, providing support for the undervaluation hypothesis (Oxman and Yildirim (2007)). Demiroglu and James (2010) find that in the recent LBO wave, the reputation of PE buyers is positively related to buyout leverage (LBO debt divided by the target's pre-LBO EBITDA), and that leverage is positively related to the price of the deal, suggesting that PE reputation reduces the agency costs of LBO debt.

Hypotheses related to wealth transfers

In relation to the bondholder wealth transfer hypothesis, Marais et al. (1989) report a nonsignificant correlation between pre-buyout debt ratios and abnormal returns. A significant positive relation would have confirmed that in firms with high pre-transaction debt ratios, the bondholder wealth transfer could contribute to the premiums paid to shareholders to take the firm private. Warga and Welch (1993) show that in going private transactions, an increase of one dollar in the firm market value of equity is associated with a five cents decrease in the overall value of debt. Likewise, Asquith and Wizman (1990) show that a bondholder wealth transfer to the shareholders exists but is small. Their estimate of abnormal losses to bondholders is only 3.2% of the gains made by shareholders. This evidence confirms that the bondholder wealth transfer hypothesis cannot be rejected, but also that bondholder expropriation cannot be a principal source of wealth gains to shareholders in PTP transactions. In response to the expropriation of bondholder wealth in the 1980s LBO wave, the US introduced change-in-control covenants to protect bondholders. Investigating the effect of such protection on the returns to bondholders in the second LBO wave, Billett et al. (2008) report abnormal announcement returns to bondholders lacking covenant protection of -6.76%, whereas protected bondholders earn +2.30%. They conclude that expropriation of bondholders remains an important determinant in LBOs and that the wealth effects to bondholders depend on the existence of such change-incontrol covenants.

Andres, Betzer, and Hoffman (2003) are the first to test for the employee wealth transfer hypothesis, but find no support. Brown, Fee, and Thomas (2009) investigate a supplier wealth expropriation effect: suppliers experience significantly negative announcement returns around the announcement of a downstream LBOs, with the effect being more negative for suppliers that have made substantial relationship-specific investments. The authors conclude that the increased leverage combined with changes in the organizational form in the LBOs increases these firms' bargaining power with their suppliers, as their results do not appear to be induced by decreases in demand for the suppliers' products or services.

Tax benefit hypothesis

Kaplan (1989b) argues that tax benefits constitute an important source of wealth gains in goingprivate transactions. His models show that 76% of the total tax shield is paid out as a premium to the investors selling out, supporting the claim that predictable potential tax benefits are appropriable by pre-transaction investors in a competitive market for corporate control. Tax savings and firm size should thus have a positive impact on the wealth gains in LBOs, a finding that is confirmed by Kieschnick (1998). However, Lehn and Poulsen (1989) and more recently Oxman and Yildirim (2007) find that the potential for tax savings is not a significant determinant in the cross-sectional variation of premiums in US LBOs. For the UK, Renneboog et al. (2007) reject the tax benefit hypothesis, but Dicker (1990), Andres et al. (2003), and Weir et al. (2005a) point out that the tax advantages of financing firms with debt are smaller in Continental Europe and the UK than in the US.

Transaction costs hypothesis

Travlos and Cornett (1993) are the first to test the hypothesis of transaction costs savings by employing annual costs of listing according to NYSE and AMEX fee schedules (scaled by the market value of equity), but conclude that this hypothesis is not upheld, perhaps reflecting the fact that the true costs of a stock market quotation are much higher than just the listing costs. Renneboog et al. (2007) do show some support for the transaction costs hypothesis: the savings realized by the direct and indirect costs of a listing significantly contribute to the shareholder wealth effects from going private. In a study on US PTPs from 1990 to 2007, Mehran and Peristiani (2010) report that failure to attract market visibility combined with the high costs associated with a public listing led many firms to go private in the second LBO wave.

Undervaluation hypothesis

Some support for the undervaluation hypothesis is found by Kaestner and Liu (1996), who find evidence suggesting that insider net buying before an MBO is not driven by FCFs or past tax liabilities, but by superior knowledge about the true value of the firm. In contrast, Ang et al. (2014) report that in a large fraction of LBOs between 1997 and 2008, managers divested a portion of their shareholdings. Harlow and Howe (1993) find that MBOs are preceded by significant abnormal buying of company shares by insiders, whereas outsider-induced buyouts are not. Going-private premiums paid by third parties are on average 11% higher than the premiums paid by management teams, with the typical MBO premium being 39%. The correlation of these premiums with various measures of insider trading is only significant for the MBO subgroup, suggesting that insider net buying before an MBO conveys favorable information to the market. Fidrmuc et al. (2013) investigate premiums for a sample of UK MBOs between 1999 and 2003, but they find no significant difference between pure (management-led) and PE-sponsored MBOs. They do however find that MBOs are more undervalued than PE-backed deals, concluding that management in MBOs can acquire firms with more growth potential at a premium that does not fully incorporate the improvement value.

Goh, Gombola, Liu and Chou (2002) study analysts' earnings forecast revisions at the PTP announcement. They report a significant upward revision of earnings forecasts for institutional buyins, but

find that this phenomenon is significantly less pronounced for MBOs. They also examine the undervaluation hypothesis by analyzing the relationship between abnormal analysts' forecast revisions¹⁷ following a goingprivate announcement, and abnormal returns at the announcement of the transaction. Whereas they find no significant support for the FCF hypothesis or any effect induced by a change in leverage, the authors show that abnormal revisions of analysts' forecast earnings are positively related to the abnormal returns of the PTP announcement. These findings convince the authors that going-private announcements indeed convey favorable information about future earnings. Although Lee (1992) reports that there are no sustained shareholder wealth increases from MBO announcements that are subsequently withdrawn (suggesting that going-private announcements do *not* convey favorable information on future earnings), Andres et al. (2003) and Renneboog et al. (2007) confirm Goh et al.'s (2002) conclusions. They find that the target's past share price performance is a significant determinant of shareholder wealth gains and abnormal returns, both for MBOs and IBOs (which mostly retain part of incumbent management). This confirms that managers in these types of deals are best placed to exploit undervaluation due to informational asymmetries.

Management may employ specific accounting and finance techniques to depress the preannouncement share price or manipulate earnings in MBOs (Lowenstein (1985)), For the US, DeAngelo (1986) finds no evidence of systematic earnings manipulation, but Perry and Williams (1994) do document negative earnings manipulation prior to MBOs, decreasing the acquisition price by 19% (Wu, 1997). Similarly, for the UK, Mao and Renneboog (2015) find that strong negative earnings management occurs prior to MBOs, whereas positive earnings management takes place in IBOs (as firms may then able to increase the debt level at the LBO) and in non-buyout firms (as this type of earnings management positively affects managers' bonuses). Positive earnings management can be used as a signal about the company's prospects in easing its financial constraints (Linck et al., 2013). Consistent with this hypothesis, Fischer and Louis (2008) find that managers in MBOs that rely most on external funding manipulate earnings downward less.

Bidder Competition

PTP transactions with multiple bidders are associated with higher premiums. For instance, Lowenstein (1985) calculates that the premiums paid to shareholders in MBO transactions involving three or more competing bidders were on average 19% higher than the premiums paid in cases with a single bidder. Amihud (1989) confirms his findings: 9 out of 15 of the largest biggest LBO transactions over the period 1983-86 received competing bids and the final premium paid was 52.2% compared to 30.7% for cases without bidder competition. Similarly, Easterwood, Singer, Seth and Lang (1994) demonstrate that the premium in a multiple bidder process is about 17% higher. Consistent with the idea that multiple bidders are

¹⁷ Goh et al. (2002) calculate the abnormal revision of analyst forecast earnings subsequent to a going-private transaction by using the methodology proposed by Brous (1992). Essentially, the latter constructs the abnormal revision of analysts' forecasts by comparing analysts' revisions of forecasts after the going-private announcement to the expected revisions (based on an event-study methodology), standardized by the stock price.

associated with higher premiums, Officer, Ozbas, and Sensoy (2010) find that "club bidding" by PE investors (a common practice in PE where multiple bidders jointly submit a single bid) reduces competition and hence depresses the value accrued to target shareholders: premiums are 40% lower and target shareholders earn 10% less of the pre-LBO firm value in club deals relative to LBOs with a single buyer. These results are more pronounced in target firms with less institutional ownership, suggesting that institutions can bargain more effectively with clubs, offsetting some of the effects of reduced competition on prices.

The interpretation of these higher premiums in contested LBOs is not straightforward. While the empirical literature usually attributes higher premiums to the mechanics of the competitive process (e.g. Lowenstein (1985) and Amihud (1989)), further nuance is needed. Indeed, Guo et al. (2011) show that postbuyout returns are higher for deals with multiple PE bidders, but they do not find evidence that these returns are related to bidder competition. Deals with multiple PE bidders already generated higher pre-buyout returns, which suggests that deals with better ex-ante prospects are more likely to attract multiple bidders. Higher premiums in contested bids may also occur due to PE overpayment resulting from irrationality or "deal fever" (see e.g. Andres et al. 2003). Alternatively though, contested LBOs may signal severe undervaluation, in which case a higher premium is justified.

Empirical results on divisional buyouts

Studies on divisional buyouts focus on the effects on parent shareholders. Bae and Jo (2002) and Hite and Vetsuypens (1989) argue that there are considerable differences between divisional and whole-firm buyouts. It is expected that divisional buyouts suffer less from the absence of arm's length bargaining, because the parent company's management negotiates with the divisional buyout team. Therefore, a conflict-prone role of managers in MBOs is likely not to arise. For a sample of 65 MBO divestments over the period 1984-89, Briston, Saadouni, Mallin and Coutts (1992) find negative returns of -1.79% to parent shareholders (measured over a [-10,10] window and significant at the 1% level). Apparently, divisional managers still succeed in negotiating a relatively low price for the assets they buy from the parent company. This contradicts the findings of US divisional MBOs (Muscarella and Vetsuypens (1990)) in which the parent shareholders do not lose, on average.

[Insert Table 7 about here]

4.2.3. Synthesis: Impact

Table 7 summarizes this second strand of the literature. First, we conclude that the undervaluation hypothesis has gained increasing support in US-based, UK-based, and Continental European studies, in particular in MBO deals, which are best placed to exploit undervaluation due to information asymmetries. Second, bondholder wealth transfers exist, but only play a limited role in the wealth gains of pre-buyout shareholders, and bondholder wealth effects strongly depend on the existence of protective change-in-control covenants. In addition, suppliers to LBO firms also appear to be negatively affected by downstream LBOs. Third, the evidence on the shareholder-related agency costs hypotheses, more specifically the incentive realignment and

FCF hypotheses, is mixed. There is evidence that the incentive realignment hypothesis is only valid for firms where pre-transaction managers hold small equity stakes. The control hypothesis has gained more support in recent studies, however. Fourth, the empirical evidence does not seem to support the idea that increased tax shields from going private are a main source of wealth gains. Fifth, remarkable is that the majority of the evidence in this strand of the literature comes from the US and to a lesser extent the UK. This calls for systematic research on this strand from other parts of the world.

4.3 Third Strand: Process

So far, we have discussed the empirical results of the determinants of the firm-specific probability of going private, and how much acquirers generally pay in order to obtain the required proportion of shares to delist the company. After these two initial phases, the firm starts a new life away from public scrutiny and usually disappears from the public forum. Fox and Marcus (1992) remark that it is imperative that these firms do not vanish from the academic radar. After all, the scientific debate about the real role of leveraged going private transactions, being either more efficient organizational forms (Jensen (1989)) or simply vehicles to gain tax benefits (e.g. Lowenstein (1985)), cannot possibly be resolved without a detailed study of the post-transaction performance. After the acquiring party has paid a premium to take the company private, the process by which it recovers these out-of-pocket costs and puts the resources under its control to a more valuable use, can result in interesting insights into the real sources of wealth gains from buyouts.

4.3.1. Methodological issues

The empirical research in this strand is based on two distinct research methods: while most researchers have employed large-sample quantitative studies, some have successfully used case studies and interviews/surveys to detect the sources in wealth creation from going private.

Quantitative studies have employed samples ranging from around 30 (Liebeskind, Wiersema, and Hansen, (1992)) up to 35,752 observations (Harris et al. (2005)). Using performance data, they deploy a variety of econometric methodologies (univariate and multivariate) to assess the (sources of) changes in performance. The majority of studies compare the pre- and post-LBO performance. In addition, a substantial number of papers focuses on reverse LBOs (secondary IPOs), and compares the performance over time of the public, the private and the renewed public status of the firms. Fox and Marcus (1992) and Wright et al. (1995), however, argue that the reverse LBO performance studies should not be used to make inferences about going private in general, as these studies use samples biased towards those LBOs that return to public hands, which are likely to be the strongest performers.

In general, quantitative studies suffer from three econometric challenges. First, data availability is problematic, as private firms do not have to comply with detailed disclosure of financial information. Furthermore, the available information of private firms induces a size bias because larger private firms still release more information than smaller firms do. Second, Smart and Waldfogel (1994) and Palepu (1990) claim that quantitative studies mistakenly compare post-transaction performance to pre-transaction

performance: post-transaction performance should be compared to pre-transaction *expected* performance in order to ascertain whether or not performance improvements are attributable to the LBO process. A third econometric problem, mainly prevalent in older studies, is that some papers only match LBO firms with non-LBO firms without controlling for industry and time effects.

A small number of studies employ the case study methodology. Yin (1989) argues that case studies can provide us with more direct answers through their ability to deal with research settings with a large number of variables, or where variables tend to be qualitative. Case studies can therefore better explore the organizational links between going private and performance improvements (Baker and Wruck (1989)).

4.3.2. Empirical results

In this section, we describe the most important papers from the large body of empirical work on the postbuyout wealth creation process. We categorize the papers according to the research methodology employed. The quantitative studies are subdivided into two sections based on (i) the firms under private ownership and (ii) the reverse LBOs. We refer to case studies in the third subsection and we discuss the effect of financial distress in buyouts in the fourth.

Empirical results of quantitative studies: firms under private ownership

Kaplan (1989a) analyzes the post-transaction operating performance of 48 MBOs that took place during 1980-86. He finds that industry-adjusted operating income does not increase during the first two years subsequent to the buyout, but grows by 24.1% in the third year. When one controls these findings for divestitures, the bought-out firms strongly outperform their public counterparts in every post-buyout year. Kaplan also documents that industry-adjusted capital expenditures fall significantly after the buyout, which is in line with the curbing of management's 'empire-building tendencies' provided that pre-buyout firms had large levels of FCFs. However, in bought-out firms that do not generate high FCF, restricting capital expenditures may signal an underinvestment problem induced by the debt burden. Both Smith (1990) and Kaplan (1989a) show evidence that the post-buyout operating performance (median operating cash flow per employee and per dollar of asset value) increases more than the industry median from the year prior to the transaction to two years after the transaction. Tighter working capital management seems to be a small contributing factor, while a reduction of spending on discretionary items or capital expenditures cannot explain the improved operating performance. Smart and Waldfogel (1994) revisit Kaplan's (1989a) sample and compare performance against pre-buyout *expected* performance¹⁸, but still show similarly strong operating performance improvements.

¹⁸ Due to conflicting past evidence on the appropriate measures, Smart and Waldfogel (1994) use two methodologies to calculate expected performance improvements before the announcement of the LBO. In the first, they make forecasts of the sales/income ratio by estimating a dynamic performance regression on the firm's annual performance history up to the year before the transaction. The second measure is the last expected income/sales improvement as predicted by analyst forecasts in Value Line before the LBO announcement.

Muscarella and Vetsuypens (1990) perform a similar exercise for a sample of PTPs (both whole-firm and divisional buyouts) that went public again ("reverse LBOs"). Reverse LBOs require disclosing financial statements covering several years of operation under private ownership, allowing the authors to directly study the performance of PTPs. Restructuring activities explain the strong improvements in efficiency after an MBO. They argue that the premium is more likely to capture the efficiency improvements in divisional buyouts than in whole-firm buyouts. The reason is that there is less asymmetric information in relation to a divisional MBO than in a whole-firm going-private transaction because in the former case the negotiating management teams are both insiders. Efficiency gains reflect real operating gains; the accounting variables show that these improvements result mostly from cost cutting, and not from the generation of more revenues. Divisional buyouts indeed appear to have more pronounced efficiency gains, which gives more support to the undervaluation hypothesis for whole-firm MBOs. More recently, Fidrmuc et al. (2013) find support for the undervaluation hypothesis, especially in MBOs without backing from a PE partner. These pure MBOs show improved operating performance after the deal, whereas PE-backed deals already outperform their peers before the deal takes place. In contrast, neither Kaplan (1989a) nor Smith (1990) support the undervaluation hypothesis. The former author observes that pre-MBO financial projections, upon which the offer price will be based, systematically overstate the future realizations. Smith (1990) observes that cash flows tend not to increase after a failed buyout proposal. Post-buyout cash-generative characteristics of defensive and nondefensive transactions do not differ, which undermines the undervaluation hypothesis that MBOs are motivated by private information held by the management.

Many papers also elaborate on the effects of a PTP transaction on the firm's employees. Their conclusions are summarized in Table 8. Despite the popular view being that employees of an LBO are subjected to layoffs and wage reductions, empirical research concludes that employees benefit from the spillover effects of investments in production methods and operations by the new owners (Agrawal and Tambe, 2016). When controlling for reduced employment resulting from post-transaction divestitures, Kaplan (1989a) reports that median employment rises by 0.9%. Muscarella and Vetsuypens (1990) report that goingprivate transactions do not cause layoffs, results that are confirmed by Smith (1990) who also notes that the number of employees from the year before the MBO until the year after the deal grows, but more slowly than the industry average. Davis et al. (2014) investigate 150,000 target "establishments" (factories, offices, and other physical locations where business takes place) in US PE deals from 1980 to 2005. They find that, although LBO firms' employment declines by 6% (relative to control firms), LBO firms also create more new jobs at new establishments, resulting in net employment declines of less than 1%. Agrawal and Tambe (2016) even find that target workers' employability improves, especially for those whose jobs are transformed by production upgrades by the new owners after an LBO: whereas technological change would have rendered their skills obsolete, workers in LBO firms earn higher long-run wages and their post-LBO employment spells (fraction of time that a worker is employed relative to the total amount of time observed in the work force) are 6 to 9 percentage points longer.

For a sample of 1,350 UK LBOs from 1999 to 2004, Amess and Wright (2007) find that, relative to non-LBOs, wage growth is lower for both MBOs and MBIs, and employment growth is higher for MBOs but lower for MBIs. The authors interpret this as evidence that MBIs are more likely to break implicit agreements and transfer wealth from employees to the new owners, while MBOs are more capable of exploiting higher growth opportunities. For LBOs in general, however, Amess and Wright (2012) find no significantly different employment effects between LBOs and a control sample contingent on the size of the target firm.

In another interesting plant-level study, Lichtenberg and Siegel (1990) investigate the consequences of MBOs on employment, wages, innovation, and total factor productivity. They document that white-collar workers do experience compensation and employment losses, whereas blue-collar workers are not affected. Over the three years following a going-private transaction, total factor productivity growth on the plant level increased by 8.3% above the industry mean, and research spending increased both on an absolute basis and relative to peer firms. Similarly, Harris et al. (2005) report plant-level productivity increases in UK MBOs between 1994 and 1998, probably arising from agency cost reductions and resource relocation. Lerner, Sorensen, and Stromberg (2011) also find for a sample of public and private US LBOs backed by PE funds that firms' patent quality increases in the years post-buyout. Amess, Stiebale, and Wright (2016) however distinguish public-to-private and private-to-private PE-backed LBOs in the UK, and find that although patent stock increases in the private-to-private transactions, there is some evidence that public-to-private transactions reduce patent activity.

Zahra (1995) uses interview data to uncover the role of entrepreneurship in performance improvements in the post-buyout process for LBOs of non-listed firms. He documents that, even with a high debt burden, innovation and risk taking is not stifled. Post-buyout performance improvements arise from an increased emphasis on commercialization and R&D alliances, as well as from improved quality of the R&D function and intensified venturing activities. Although he does not estimate a statistical relation, Zahra (1995:241) explains that this revamped entrepreneurial spirit could be the result of reduced shareholder-related agency costs.

Liebeskind, et al. (1992) investigate the incentive realignment hypothesis by testing if and how corporate restructuring affects the firm and its post-transaction strategy. Using a sample of 33 of the largest LBOs from 1980 to 1984, and a matched control sample of companies that remain public, they find that managers of going-private firms resort to more downsizing of their businesses and to expanding production lines less. However, the business mix of the corporate portfolios does not change. Apparently, the incentive realignment following the buyout induces managers to pursue a focus strategy and to forego excess growth.

Jones (1992) focuses on the use of accounting control systems in the new firm after going private. He finds that an improvement in operational efficiency was achieved through modifications of the organizational structure. Going private led to improved planning techniques that match the organizational context better.

An important nuance to the positive view sketched in some of these papers is given by Kaplan and Stein (1993). They point out that US PTP transactions effectuated in the latter half of the 1980s were pricier and riskier, which eroded the returns of taking a company private. Long and Ravenscraft (1993) confirm that

25

the performance gains for LBOs and MBOs completed in the latter half of the 1980s decline, but performance and efficiency improvements remain substantial. For instance, Opler (1992) calculates that for the 20 largest transactions in the 1985-90 period, operating profits per dollar of sales rise by 11.6% on an industry-corrected basis. Per employee, this increase is even as high as 40.3%. In addition, leveraged going-private transactions do not seem to decrease spending on R&D.

Guo et al. (2011) investigate the value creation in the recent LBO wave. In line with Kaplan and Stein (1993)'s and Long and Ravencraft (1993)'s results for the 1980s wave, they show that deals in the latter half of the 2000s wave were priced higher and had riskier capital structures. Guo et al. also report that the operating performance in post-buyout firms is enhanced by increases in leverage and improved corporate governance activities, although performance remains comparable to benchmark firms. This conclusion is supported by Cohn, Mills, and Towery (2014) for a sample of 317 US LBOs between 1995 and 2007 as they find little to no evidence of improved profitability or operating efficiency.

In contrast, Boucly, Sraer, and Thesmar (2011) are able to identify operating improvements in LBO targets for a sample of 839 French deals from 1994 to 2004. Although post-buyout sales and employment growth is concentrated in private-to-private transactions, public-to-private transactions show an increase in target profitability of 5%. Similarly, Bergstrom, Grubb, and Johnsson (2007) find a significant positive impact on operating performance in a sample of Swedish buyouts. For the UK, Wilson, Wright, Siegel, and Scholes (2012) find that PE-backed buyouts were more productive and more profitable both before and after the 2007 financial crisis, relative to comparable firms that did not experience buyouts. Valkama, Maula, Nikoskelainen, and Wright (2013) investigate the drivers of holding period returns in PE-backed UK buyouts between 1995 and 2004. They find that returns are driven by leverage, the size of the buyout, the acquisitions made during the holding period, and industry growth (with the latter being particularly strong in insider-driven and divisional buyouts).

[Insert Table 8 about here]

Empirical results of quantitative studies: reverse LBOs

Some papers have focused on the phenomenon of reverse LBOs (RLBOs). DeGeorge and Zeckhauser (1993) model that asymmetric information, debt overhang and behavioral problems can create a pattern of superior performance before the RLBO (the private stage), and disappointing results afterwards (the public stage). Their empirical study of 21 RLBOs between 1983 and 1987 confirms their hypothesis.

Holthausen and Larcker (1996) expand this study by analyzing the value drivers of the accounting performance for 90 RLBOs (1983-88). They find that, although leverage and insider equity ownership are reduced in RLBOs, both remain high relative to the industry-adjusted numbers of quoted firms. Thus, they argue that RLBOs are in fact hybrid organizations because they retain some of the characteristics of an LBO after the flotation. Their regression analysis strongly upholds the incentive realignment hypothesis. For at least four years after a secondary IPO, these firms outperform their industries on an accounting basis performance but experience a performance decline afterwards (which Bruton, Keels and Scifres (2002) confirm). Holthausen and Larcker (1996) speculate on the causes for this lagged effect of performance

reduction: they believe that RLBOs gradually lose their typical LBO characteristics and evolve towards the typical firm of the industry. They also find that capital expenditures increase and R&D expenditures decrease after the IPO, but that RLBO firms seem to be more efficient with respect to working capital requirements. Like DeGeorge and Zeckhauser (1993) and Mian and Rosenfeld (1993), they do not find stock price underperformance, until at least four years after flotation. Apparently, RLBOs are rationally priced and do not suffer from long-term underperformance (Ritter (1991)). Cao and Lerner (2009) confirm that RLBOs appear to perform at least as well as other IPOs and the stock market as a whole. Relative to the 1980s, RLBOs in the second wave are larger, more levered, more profitable, and have more profitable underwriters, although they also find evidence of a deterioration of buyout returns over time due to increased competition for transactions.

Case study results

Some interesting clinical studies have been published to explore the organizational links between going private and performance improvements. Investigating the MBO at O.M. Scott & Sons Company, Baker and Wruck (1989) confirm the results of large sample studies that high leverage and managerial equity ownership lead to improved incentives and, subsequently, to improved performance. Of equal importance in terms of their contribution to performance however, are the restrictions imposed by debt covenants, the emphasis on managerial compensation (and its incentives), the decentralization of decision making, and the relation Scott managers had with the third-party buyout team of Clayton & Dubilier partners. Baker and Wruck (1989) conclude that the performance improvements were related to some specific organizational characteristics of leveraged buyouts, and not just because these improvements were not made before when the firm was still in public hands.

Denis (1994) provides evidence that looks at least as convincing by comparing a leveraged recapitalization (Kroger Co.) with an LBO (Safeway Stores Inc.). He finds that, although both firms dramatically increase leverage, the improved managerial equity ownership, boardroom change, monitoring by an LBO specialist firm, and executive compensation associated with the LBO are responsible for the more productive cash generation in Safeway Stores. Still, Denis acknowledges that the leveraged recapitalization did generate performance improvements. This paper suggests that an LBO is not only about leveraging the businesses; it is a completely different organizational form with its own value improving characteristics. This implies that not all, but part of the gains from going private can be attributed to the new organizational form of an LBO.

Behavioral issues like the social and political consequences of changes in ownership on the motivation of managers are examined by Green (1992) in eight case studies of UK divisional MBOs. Although managers seem to work harder and are more entrepreneurial in the investigated MBOs, the prospect of financial rewards does not appear to be the main motivator. Rather, contrary to beliefs commonly held by financial economists, it was the changed working conditions that allowed them to do their work more effectively. In fact, this finding casts doubt on the incentive realignment hypothesis, as it means that innovativeness drives ownership concentration, rather than the other way around. Indeed, Bruining and

Wright (2002) find that management buyouts of non-listed firms occur mostly in firms where entrepreneurial opportunities exist. Clearly, these case studies conform the claim that MBOs are more than just a vehicle to improve efficiency in a mature-sector company (Wright, Hoskissen, Busenitz and Dial (2000)).

Specifically for management buyins of unquoted UK firms, Robbie and Wright (1995) find that all too often, MBI teams cannot adequately deal with problems that occur post-transaction. Such problems were not anticipated in the due diligence examination but substantially impede the execution of a new strategy. The evidence that there is a lack of accurate information turns out to be a major cause of problems in third-party transactions. Additionally, Robbie and Wright (1995) find that the success of an MBI requires that the incentive package should take the context of the transaction into consideration, and leave sufficient flexibility from the side of capital suppliers and monitors to respond to emerging problems. This supports the incentive realignment hypothesis, while underlining the importance of the improved monitoring function of LBOs.

Financial distress of LBOs

Although there are case studies on individual going-private firms in trouble (see e.g. Bruner and Eades (1992) and Wruck (1991)) as well as some large sample studies (e.g. Andrade and Kaplan (1998) and Easterwood (1998)), research directly testing the effects of recessionary conditions is scarce. Nevertheless, Wright, Wilson, Robbie and Ennew (1996) find that the probability of failure of buyouts and buyins of unquoted companies is reduced due to the existence of managerial incentive plans and well-timed corporate restructuring. Consistent with Brunner and Eades (1992), they find that excessive leverage is a strong predictor for failure when macro-economic conditions turn sour. Denis and Denis (1995) confirm that, for a sample of 29 leveraged recapitalizations completed between 1985 and 1988, regulatory developments as well as a recession (or industry-wide downturns) strongly negatively influence the survival probability. For a more recent sample of PE-backed buyouts between 1995 and 2010, however, Wilson and Wright (2013) find that leverage is not a strong predictor of failure, and that PE-backed buyouts are no more prone to financial distress than non-buy-outs or other types of MBIs.

[Insert Table 9 about here]

4.3.3. Synthesis: Process

Table 8 summarizes the main results discussed in this section. We conclude the 1980s LBO wave triggered considerable operational improvements. The causes of the performance and efficiency improvements were primarily the organizational structure of the leveraged buyout, characterized by high leverage and strong (managerial) ownership concentration. Almost unambiguously, the studies in this strand of the literature support the role of incentive realignment in the post-buyout value creating processes, while the employee wealth transfer hypothesis is unanimously discarded and the undervaluation hypothesis remains disputed. Evidence from the most recent LBO wave documents only limited performance improvements for US LBOs, although the change in performance seems to depend on the form of the deal: pure MBOs and private-to-

private LBOs show performance improvements, whereas PE-backed MBOs were already performing well before the deal and PTP LBOs show no improvements. In contrast to their US counterparts, there is however some evidence that Continental European LBOs do show significant increases in operating performance post-buyout. A consistent finding in both the first and the second LBO wave is that deals towards the end of the wave show less value creation, as they are generally riskier and higher priced. Despite popular belief, LBOs are associated with growth in employment and wages, although employment growth is slower relative to industry peers and is less likely to occur in LBOs with third party involvement (e.g. MBIs and IBOs). In addition, LBO firms tend to invest more in long-term innovation.

4.4 Fourth strand: Duration

Jensen (1989) argues that LBO firms constitute a superior organizational form to publicly held firms, due to the better incentives they offer to managers and monitors. Management incentives relating pay to performance, decentralization of control, high leverage and other bonding or pre-commitment agreements, combined with reputational concerns of the LBO sponsors, reduce the agency cost problems inherent to the structure of the public corporation in low-growth industries. Rappaport (1990) contests Jensen's (1989) proclaimed superiority of the LBO organization to public corporations, arguing that the latter are 'vibrant, dynamic institutions - capable of long periods of underperformance, to be sure, but also fully capable of self-correction'. In short, Kaplan (1991) refers to Rappaport's (1990) view of 'going-private as a shock therapy'. After the necessary changes have been brought about under highly leveraged private ownership, the costs of inflexibility, illiquidity and the need of risk diversification will exceed the benefits of the LBO as an organizational form, with a return to public ownership as an inevitable consequence. Clearly, in this view, the time horizon associated with the role allocated to going private will generally be shorter than the 'significant period of time' Jensen (1989) deems necessary.

Kaplan (1991) highlights the importance of evidence on LBO-duration in the discussion on the role of PTP transactions, the reasons why they occur, and the sources of wealth gains that motivate going-private transactions. Therefore, this section will review the empirical work on the duration of private ownership after a PTP transaction.

4.4.1. Methodological issues

To measure the duration of the private status of a firm (from LBO to secondary IPO), hazard functions - designed to measure the 'survival time' - are estimated. There are two major reasons why duration analysis of LBOs cannot be addressed by straightforward multiple regression techniques: First, the dependent variable (duration of private status) is most likely not normally distributed (it usually follows an exponential of Weibull distribution). Second, there is the problem of censoring. A Cox's proportional hazard model is the most general of the regression models because it is not based on any assumptions concerning the nature or shape of the underlying survival distribution. The model assumes that the underlying hazard *rate* (rather than survival time) is a function of the independent variables (covariates) such that no assumptions are made about

the nature or shape of the hazard function. Thus, in a sense, Cox's regression model is a nonparametric method. In order to use a hazard model a minimum number of 30 LBO observations is needed, which is difficult to find in some countries. Furthermore, in past Anglo-American studies, the attrition bias is not accounted for in the estimation (some LBO firms go bankrupt after the delisting such that a RLBO is not an option). Therefore, the correct duration of leveraged buyouts is based on the probability of a reversion to public ownership conditional on corporate survival in the phase with private ownership.

4.4.2. Empirical results

Kaplan (1991) was the first to formally address LBO duration and finds that companies that return to public ownership do so after a median time in private status of only 2.63 years. For his sample of 183 large goingprivate transactions from 1979-86, he finds an unconditional median life of 6.82 years for whole-firm and divisional LBOs. Using hazard functions, Kaplan (1991) observes constant duration dependence in years 2 through 5, and negative duration dependence¹⁹ beyond this period. This means that the likelihood of returning to public ownership is largest in years 2 to 5, while this likelihood decreases as time under private ownership increases beyond this period. This result leaves room for both the existence of Rappaport's (1990) arguments about the shock therapy of LBOs, as well as for Jensen's (1989) idea that firms that go private will remain private for longer periods of time due to the advantages of incentive realignment. Consistent with Kaplan (1991), Holthausen and Larcker (1996) confirm that LBOs reversing to public ownership retain some of the characteristics they exhibited under private ownership.

Van de Gucht and Moore (1998) also explore the duration of the private status of LBOs, but do not unambiguously support Kaplan's (1991) results. Using a sample of 343 whole-firm and divisional buyouts from 1980-92, they confirm the results found by Kaplan (1991 and 1993) on the median conditional and unconditional duration of the private status. However, employing a split population hazard model that does not implicitly assume that all firms that went private eventually return to public ownership (as Kaplan (1991) does), they document a positive duration dependence until the seventh year, and negative dependence beyond that year. Divisional buyouts are found not to be significantly different from whole-firm going-private transactions in terms of their duration. Interestingly, the climate of the financial markets significantly influences the reversion moment.

Wright et al. (1995) investigate the duration that buyouts and buyins stay private for a sample of 182 UK firms for 1983-86. This sample includes PTP transactions as well as buyouts of non-listed firms, and both divisional and whole-firm buyouts and buyins. This study shows that – in line with the US findings - the hazard coefficient increases strongly from approximately 3 to 6 years after the buyout, after which a negative duration dependence persists. Survivor analysis estimations show that size is a significantly negative determinant of the duration in buyouts.

¹⁹ Duration dependence is the extent to which the conditional hazard of the event of interest is increasing or decreasing over time (for a general review see Kiefer (1988) or Heckman and Singer (1984)).

Quantitative analysis is combined with three case studies in Wright, Robbie, Thompson and Starkey (1994) who investigate the influence of a whole array of management applications on the duration of a firm's private status. Their evidence suggests that ownership, financial and market-related factors are the prime factors explaining the duration of the buyout. Third party financial institutions are associated with the propensity to exit fairly rapidly after a transaction, as these institutions desire a return within a pre-established time frame. If the management of the buyout firm owns a relatively small fraction of the equity, it will be not able to extend the private status of the firm for long. Finally, the study documents that environmental dynamism and competitive pressure are important determinants of buyout longevity.

Halpern et al. (1999) reconcile the contradicting claims by Rappaport (1990) ('going-private as a short-run shock therapy') and Jensen (1989) ('LBO firms constitute a superior organizational form'). The author states that the probability of remaining private is positively related to managerial shareholdings. A subsample of LBOs (usually poorly performing firms with low managerial shareholdings) remains private only for a short time, consistent with Rappaport's claim. After restructuring the operations after the buyout, these firms become publicly listed again. For another subsample (firms with ex ante high managerial shareholdings), the private status is a more efficient form of organization and hence these firms remain delisted.

Using a sample of over 21,000 global LBOs over the period 1970-2007, Stromberg (2007) reports a median holding period of 9 years, supporting Jensen's (1989) claim that the LBO organizational form is an optimal governance structure over the long run. Whereas this holding period is longer than those reported in previous studies, he finds evidence that holding periods increase over time: from 6-7 years in the 1980s to more than 9 years in the 1990s. Interestingly, he finds that LBO firms going public were more likely to be privately held pre-LBO, whereas most of the PTP LBO firms remain private. Consistent with Wright et al. (1994), he finds that LBOs with more PE involvement have shorter holding periods and are more likely to go public.

Cao and Lerner (2009) however report a much shorter duration of 3.46 years before returning to the public market based on a sample of 526 US RLBOs. Moreover, they find that although returns for RLBOs before 1995 decrease for longer holder periods, quick flips perform even more poorly.

[Insert Table 10 about here]

4.4.3. Synthesis: Duration

Table 9 gives an overview of the main results of the papers discussed in this section and shows that there is a dichotomy between the firms that go private. Some firms seem to use the organizational form of a going-private transaction as a temporary shock therapy to enable them to restructure efficiently, while others regard the LBO as a sustainable superior organizational form. The decision to organize a RLBO (or a secondary initial public offering) depends both on firm-specific characteristics and environmental factors. However, privately owned holding periods in the second LBO boom increased relative to the 1980s wave, providing support for the sustainable organization form theory of private ownership.

5. International public-to-private trends

An abundant body of empirical literature has documented the drivers of waves in M&A activity (see e.g., Maksimovic, Phillips, and Yang (2013), Martynova and Renneboog (2008a, 2011b), Andrade, Mitchell, and Stafford (2001), Auster and Sirower (2002) and Golbe and White (1993)). Likewise, LBO activity seems to occur in cycles (Smit and Van Den Berg (2006)) and the following two factors seem to be the main determinants. First, the opportunities for value creation from PTP deals vary over time, which tunes the demand for private-equity capital. Second, the extent to which the supply of PE capital can meet this demand, depends on the economics of the PE model in a given region or market (Fenn et al. (1995)). The economics are determined by e.g. the political economy and the general acceptance of LBOs as financial transactions, the capital market conditions, and the legal/fiscal infrastructure. In this section, the occurrence of the LBO waves of the 1980s and 2000s is explained by the arguments on the supply and demand for private-equity capital made above²⁰. Figures 2, 3 and 4 show the evolution of PTP volumes and values for the period 1980-2016 for the US, the UK and Continental Europe.

[Insert Figures 2, 3 and 4 about here]

5.1 The LBO wave of the 1980s

The US economy of the 1980s was characterized by a large number of (hostile) corporate takeovers and restructuring. Mitchell and Mulherin (1996) argue that 57% of US quoted firms were takeover targets or were restructured between 1982 and 1989. As some mergers failed and substantial excess capacity was created, the M&A wave also triggered a significant increase in LBO activity. Going private transactions facilitated the reduction in excess capacity that 'complacent corporate America' was unable to solve itself (Jensen (1991)). This alludes to agency cost-related explanations of wealth gains from LBOs.

Shleifer and Vishny (1990) argue that LBOs enabled the deregulation and resulting deconglomeration of the large corporate groups created in the 1960s and 1970s. The development of the high-yield or junk bond market by Drexel Burnham Lambert's Michael Milken²¹ improved access to acquisition finance to pursue these going-private transactions (for a review see Yago (1990) and Kelley and Scott (1993)). In addition, hostile going-private transactions were facilitated by the 1982 Supreme Court reduction of state anti-takeover laws (as pointed out by Pound (1987), Jarrell and Poulsen (1987), or Jarrell (1992)). As a result, many of these transactions were also motivated by the takeover defense hypothesis as described above.

In the first half of the 1980s, LBOs performed their role of catalyzing corporate restructuring so well that Jensen (1989) predicted the eclipse of the public corporation. However, the culmination of the LBO wave

²⁰ Jensen (1991) and Fenn et al. (1995) provide an inclusive account of the US 1980s LBO wave only, while Holmstrom and Kaplan (2001) and Jin and Wang (2002) report on the 1980s and 1990s. Wright et al. (2006) discuss the UK and Continental European buyout market, and Stromberg (2007) provides an overview of the global LBO market from the 1970s to the 2000s.

²¹ For an account of Drexel's role in the rise and fall of the LBO market in the second half of the 1980s, see e.g., Scott (2000).

32

in the latter half of the 1980s was associated with many bankruptcies (see Kaplan and Stein (1993) and Jensen (1991)) and evoked fierce public and political resistance (Shleifer and Vishny (1991)). The LBO wave of the 1980s dried up as a consequence of the resulting re-enactment of state anti-takeover legislation²², the political pressure against high leverage²³, the crisis in the high yield bond market²⁴, and a credit crunch (see Holmstrom and Kaplan (2001) and Jensen (1991) for a review).

The phenomenon of PTP transactions quickly traversed the Atlantic, with the first UK MBO (Haden Maclellan Holdings Plc) being undertaken in 1985. Although smaller in scale, the activity in the UK going-private market kept pace with that of the US and the first wave also peaked in 1989. Wealth gains from LBOs in the 1980s in the UK appear similar to those in the US. Public controversy²⁵ about the increased hostility in going-private transactions induced the Takeover Panel²⁶ to adopt new rules regulating the behavior and procedures in going-private transactions (Wright, Thompson, Chiplin and Robbie (1991)). The drop in deals after 1989 made it seem as if the going-private transaction had already outlived its short life. The 1980s LBO wave was primarily a US/UK phenomenon; PTP transactions on the European Continent during the 1980s were virtually inexistent in that period.

5.2 The LBO wave of the 2000s

5.2.1. Anglo-American trends: US and UK

Although favorable conditions (with the exception of the anti-takeover measures) were restored in the US in the early 1990s, going-private activity did not take off. Kaplan (1997) and Holmstrom and Kaplan (2001) argue that the 1980-style deals were not necessary anymore. The reason is that, on the whole, corporations themselves seem to have reduced the agency costs between shareholders and managers by realigning incentives and improving shareholder control. The subsequent declined rate of hostility against corporations (Holmstrom and Kaplan (2001)) had also reduced the scope of MBOs as a defensive mechanism and the recession of the early 1990s brought whatever LBO activity that was left to an end, as many deals then defaulted (Guo et al., 2011). The most important sources of wealth gains of US LBOs from the 1980s appeared to be no longer available.

²² Most influential was the re-enactment of the Delaware Merger Moratorium Law, prohibiting hostile suitors from merging their acquisition vehicle with the target company for at least three years after acquiring a majority stake lower than 85%. As a result of the re-enactment, corporations sought to place 15% of common shares with befriended parties to fend off hostile suitors. The re-enactment of this law is important, because the majority of US medium-large companies is incorporated in Delaware (see Jarrell (1992) for a detailed account).

²³ For example, the regulator restricted investment by insurance companies and savings and loans institutions in commercial bonds and junk bonds to LBOs (Holmstrom and Kaplan (2001)). Scott (2000) even claims that Michael Milken became a "political prisoner" as a result of envy and political backlash against the high yield bond market.

²⁴ The crisis in the junk bond market was largely due to the limitations imposed on Drexel Burnham Lambert according to Jensen (1991).

²⁵ Part of the controversy came from two hostile MBIs in 1989 which were among the first acts of hostility in the UK public-to-private market. In particular, it was the £ 629 million Magnet Plc deal that was unacceptable to investors. Institutional investors took the lead in the public protest against the MBO attempt of the Magnet management team, which was accused of depriving shareholders of the chance to invest over the long term.

²⁶ The Panel on Takeovers and Mergers ("the Takeover Panel") is the regulatory body which administers the City Code on Takeovers and Mergers ("The Code"). Its primary objective is to ensure equality of treatment and opportunity for all shareholders in takeover bids (see www.thetakeoverpanel.org.uk).

However, going-private activity reached a new peak in the 2000s, raising questions on the mechanisms of value creation in this period. Shivdasani and Wang (2011) find that, from 2004 to 2007, \$535 billion in LBOs were completed in the US, vastly exceeding the \$227 billion in the first LBO wave in the 1980s. However, whereas transactions in the first buyout wave involved mostly large firms in mature industries, the bulk of buyouts in the second LBO wave comprised middle-aged private firms in new and growing industries. Nevertheless, going-private transactions still made up 34% of transaction values in the 2000s wave, relative to 9% in the early 1990s (Kaplan and Stromberg, 2009). The second LBO wave was mainly fueled by growth in the securitization markets, providing easier and cheaper access to deal financing. With the collapse of the collateralized debt obligation (CDO) markets however, LBO volume dropped by 94% in the last quarter of 2007. Block (2004) surveys 40% of the firms going private over the period 2001 to 2003 and finds that the main reasons for going private are: (i) pressure by the market on top management to increase corporate performance, (ii) lack of analyst coverage and market liquidity, and (iii) the threat of being delisted by Nasdaq. This is supported by Mehran and Peristiani (2010) who find that lack of financial visibility and of interest by analysts and institutional investors was a primary reason for young IPO firms to go private between 1990 and 2007. In addition, the implementation of the Sarbanes-Oxley Act on corporate governance substantially increased the costs of a listing (e.g. Coustan, Leinicke, Rexford, and Ostrosky (2004), Perino (2004), Ribstein (2003)). This extra regulatory burden has a fixed cost component that falls disproportionally on the smaller quoted companies (Holmstrom and Kaplan (1993) and Engel et al. (2007)). This rise in the costs of a stock listing and the inability to reap the benefits of a public listing appears to be the main reason for small US companies to go private from the late 1990s onwards (Engel et al. (2007), Carney (2005), Kamar, Karaca-Mandic, and Talley (2009), and Mehran and Peristiani (2010)). This provides strong support for the transaction cost hypothesis of wealth gains for LBOs. Guo et al. (2011) compare the first and second LBO waves and find that, despite being less levered than deals in the 1980s wave, deals in the second wave still comprise substantial default risk. They are also characterized by more conservative pricing, multiple PE partners, and considerable asset restructuring. As in the US, financial backers in the UK were equally unprepared to take any risks from 1991 until 1996, which resulted in a dormant PTP market. Nevertheless, Figure 3 shows that a new wave of going-private transactions started in 1998. The LBO market from 1998 to 2003 was characterized by many small firms going private, indicated by the high peak in terms of number of going-private deals, but the relatively small peak in terms of deal value. This suggests that, as shown for the US by Mehran and Peristiani (2010), the first half of the second LBO wave consisted of young IPO firms going private. Although the number of deals did not exceed that in the first half the 2000s, goingprivate transactions attained unprecedented values from 2003 to 2007: the deals in the year 2006 alone reached a total value of \$45 billion. As in the US markets however, the crash of the securitized debt markets at the end of 2007 also meant the end of the second LBO wave in the UK.

Explanations for the second going-private wave at the end of the 1990s generally emphasize the access to cheap debt financing driven by growth in the CDO markets (Shivdasani and Wang, 2011), but also increased confidence of private-equity and debt financiers on important issues such as access to key

information, due diligence, management support, target shareholder support (e.g. through irrevocable undertakings) and the expectation that 100% of the shares can be acquired (e.g. through squeeze-out provisions²⁷) (CMBOR (2002) and Ashurst, Morris and Crisp (2002)). Also, innovative techniques such as inducement fees and 'hard' exclusivity agreements have facilitated the reduction of risks in going-private transactions (Davis and Day (1998)). Arguably, these changes have improved the economics of the private-equity model substantially.

On the demand for private-equity capital, anecdotal evidence suggests that the UK LBO wave of the late 1990s was triggered primarily by (temporarily) undervaluation, which led to increased wealth gains in LBOs. Especially small firms turned to private-equity as institutional investors disregarded such small firms (Weir et al. (2005b: 949)). The consolidation in the fund management industry²⁸, with bigger funds requiring higher minimum investment sizes and free float, is frequently mentioned as a reason for this institutional disinterest in small companies (Financial Times, Sept. 17, 1999 and CMBOR (2002)). For example, upon going private, Mr. Ainscough, CEO of Wainhomes Plc, said: "We feel unloved and unwanted. There has been a lack of investor appetite for small company shares over the last two or three years. This made it difficult to fund expansions and acquisitions through the issue of new shares, which is one of the main reasons for going public in the first place" (Financial Times, March 4, 1999). The resulting lack of liquidity and the need for expansion capital as a consequence of the limited availability of institutional equity finance depressed stock prices and drove small companies into the arms of private-equity firms to obtain funding (Financial Times, June 11, 2003).

The year 2007 was the year of the largest UK PTP deal to date, when Alliance Boots went private through a ± 11.1 billion LBO. With the start of the financial crisis at the end of 2007 however, going-private activity has dwindled and remained virtually inexistent in the UK ever since.

5.2.2 Continental Europe trends

Although the first 1980s LBO wave was mainly apparent in the US, Canada, and the UK, the second LBO boom in the mid-2000s also spilled over to Continental Europe. However, the lack of systematic research into Continental European PTPs in the 1980s LBO wave (with exception of Andres et al. (2003)) and the diversity of the various economies makes a comparison of both waves difficult. Nevertheless, it is remarkable that, whereas European going private activity substantially lagged the US/UK (Wright et al. (2006) and CMBOR (2002)) until the beginning of the 2000s, Stromberg (2007) reports that non-US PE activity has outgrown that in the US in recent years, with activity in Continental Europe being particularly strong.²⁹ However, LBO activity outside of North America and Western Europe remains relatively weak even in the 2000s, accounting

²⁷ A squeeze-out is described in section 429 of the UK Companies Act as follows: when 90% of the shares to which the takeover relates are acquired, the rest can be compulsory acquired.

²⁸ Consolidation in the fund management industry is largely the result of decreasing margins and the emergence of the Eurozone with one common currency (Pye (2006))

²⁹ These numbers include all types of LBO deals and not only public-to-private deals which have been the primary focus in earlier research.

for only 13% of global LBO transactions in numerical terms and 7% in value terms. Figure 4 shows that European LBO activity in the second half of the 2000s follows patterns similar to the Anglo-American markets: going-private transactions reached a peak in terms of deal numbers and values in 2006, but substantially decreased with the start of the financial crisis in 2007. The increase in LBO activity in Continental Europe at the end of the 1990s is induced by various institutional and regulatory changes.

First, Continental Europe's public capital markets were historically underdeveloped relative to the UK. One consequence is that a larger fraction of economic activity is privately financed, which reduces the number of potential targets and hence the scope of PTP transactions in corporate restructuring. In addition, public bond markets for small and mid-sized companies are virtually absent (Andres et al. (2003), Martynova and Renneboog (2009)), as are (junk) bond markets as a source of finance in LBOs. Sponsors therefore largely rely on banks for financing and experience less financial flexibility when arranging an LBO. However, Boucly et al. (2011) suggest that, in countries where capital and credit markets are not as developed as in the US and the UK, LBOs can provide new sources of value creation by helping relax targets' credit constraints and allowing them to grow faster. Using a sample of 839 French LBO deals from 1994 to 2004, they find that LBOs lead to large increases in the target's profitability, but also that these improvements are concentrated in private-to-private transactions. This suggests that the conflicting findings in terms of value creation in the second LBO wave in US studies relative to European studies are due to the potential for Continental European buyouts to improve performance by relaxing targets' credit constraints. In addition, the emergence of new debt instruments in Europe such as second-lien bonds and loans with lower covenant limitations and more attractive rates and maturities further facilitated LBO finance (Wright et al. (2006)).

Second, a survey by CMBOR (2002) indicated that some Continental European countries lack the legal provisions to limit the risk of taking a public company private. With higher uncertainty and risk, fewer private-equity houses are prepared to back PTP transactions. This lack of an LBO infrastructure leads to lower levels of activity. For example, the high percentage of tendered shares necessary to take a corporation private has been an obstacle in many European countries, while UK private-equity investors avidly make use of squeeze out provisions (CMBOR (2002)). Nevertheless, since 2000, many European countries have introduced changes favorable for LBO activity (Goergen, Martynova and Renneboog (2005); Martynova and Renneboog (2011a and 2013)). For instance, the transparency, shareholder protection, takeover rules and development of risk capital as provided for in Italy's recent Company Law reform allows for more flexibility in structuring private-equity deals and provide more reassurance to Italian going-private transactions (Ulissi (2000), Lovells (2003)). The new German Takeover Act provides a set of mandatory³⁰ rules that govern the time schedule of a going-private bid, foresee in an equal treatment of all shareholders of the same class, limit prolonged resistance by the target managing board, and introduce a squeeze-out rule at 95% of the equity (Goergen et al. (2005)).

³⁰ Before the act was implemented, the adoption of takeover rules by the companies was voluntary rather than mandatory.

Third, fiscal regimes in of some countries in Continental Europe were deemed "unhelpful" to perform PTP transactions in the CMBOR (2002) survey. For example, in Switzerland, the interest on leveraged buyouts cannot be offset against the company's earnings, and tax deductions are not possible in France if the 95% level of tendered shares is not achieved. But also on the fiscal front, Continental European countries are looking more favorably at LBOs. The German tax reform eliminated the corporate capital gains tax on the disposal of shares, which is expected to facilitate the sale of blocks of shares of listed firms to private-equity investors (Ashurst et al. (2002)). The French Minister of Economics declared that the French usury law³¹ does not apply to corporate bonds, high yield issues, or debt instruments (Fried and Frank (2003)). This has eliminated the need for French borrowers in LBO transactions to set up new companies in jurisdictions other than the French. In the Netherlands, the Dutch Fiscal Unity law of January 1, 2003, enables acquisition vehicles of private-equity investors to allocate the losses of high interest payments from acquisition-related leverage to the operations of the target.

Fourth, the "culture" in the European Continent has historically been less favorable to LBOs. Especially in Mediterranean economies, family companies with a stock listing are a great source of pride and their management teams may not even deliberate to go private, even if necessary (CMBOR (2002)). While in 2006, the chairman of the German Social Democratic party compared foreign private-equity firms to "swarms of locusts sucking the substance" from German companies, Continental Europe's managerial attitude towards performing PTPs has improved over recent years (Wright et al. (2006)).

6. Conclusion

Overall, although a growing number of studies focus on non-Anglo-American countries, systematic research into the sources of wealth and post-buyout performance in going-private transactions for countries other than the US and the UK is still limited. The findings from these studies however do suggest that what is currently known about going-private transactions based on US samples cannot always be generalized to, for example, Continental European LBOs.

There are compelling reasons why the lessons drawn from US LBO research cannot entirely be extrapolated to UK and Continental European PTP transactions. First, the nature and extent of debt financing in US PTP transactions differ substantially from those of UK/European deals (Toms and Wright (2004)). Whereas US deals of the 1980s were primarily financed with junk bonds, mezzanine was and still is the standard in the UK and Continental Europe.³² Since these two sources of funds have different characteristics (in terms of flexibility, interest rates, maturity, and covenants), it is not unlikely that the financing choice will influence the incentive mechanisms in all phases of a going-private transaction. In addition, the debt levels associated with UK transactions are generally lower than those of US deals. Even UK LBO research cannot

³¹ The French usury law required (prior to January 2, 2003) lenders to disclose the effective global rate of a facility in place. This rate reflects the actual cost of borrowing for the borrower. If this rate exceeds the average interest rate on investments with similar risk by a third, it is a usurious rate, and a penalty will follow to at least repay the interest paid in excess by the borrower (see Lovells (2003)).

³² Although a limited number of transactions in the UK have been financed with junk bonds.

always be extrapolated to Continental European LBO deals. Continental Europe's public capital markets were historically underdeveloped relative to the UK, resulting in relatively more private financing, which reduces the financial flexibility when arranging an LBO and hence the scope of potential PTP transactions. In addition, public bond markets as a source of finance in LBOs are virtually absent (Andres et al. (2003), Martynova and Renneboog (2009)), such that investors largely have to rely on bank financing. However, in countries where capital and credit markets are not as developed as in the US and the UK, LBOs can provide new sources of value creation by helping relax targets' credit constraints (Boucly et al. (2011)). Second, tax motives have been proven to be an important source of wealth gains in US transactions in the 1980s, but do not play such an important role under UK tax law. In Continental Europe, however, favorable fiscal regime changes since 2000 in for example Germany, France, and the Netherlands may have a considerable effect on the wealth gains in LBOs.

Third, in the US market for corporate control, far more hostile approaches prevail. The UK goingprivate wave of the late 1990s exhibits a hostility rate of merely 7.3% (Renneboog et al. (2007)). This discrepancy undoubtedly affects the bidding process for firms going private, and illustrates that the takeover defense hypothesis should logically not be expected to play as big a role in UK and Continental European deals. Moreover, management teams of family-controlled companies in Continental Europe often oppose going private, as family companies with a public listing may be a source of pride.

Fourth, venture capital and buyout markets in the UK and Continental Europe have traditionally been more closely linked than those in the US. Thus, the UK going-private activity has focused on growth opportunities, whereas US LBOs have occurred more frequently in mature, cash-rich industries.

Finally, the UK and Continental European markets for corporate control are organized and regulated differently than the US ones. Whereas US state regulation has effectively been able to regulate more stringently unsolicited takeover activity, the UK system has preferred self-regulation, hereby favouring the unrestricted functioning of market forces (Miller (2000: 534)).³³

These differences in corporate governance regulation will influence the sources of wealth creation through going-private transactions. Moreover, the subtle idiosyncrasies in financial practices and culture on either side of the Atlantic further reduce the generalizability of US-based results to the UK/Continental European situation. This implies that there is a strong need for systematic further multi-country research into the second leveraged buyout wave.

First, future research should be directed towards analyses of the type of company that goes private. Given that the level and volatility of cash flows varies across companies, an analysis of how to structure the capital by type of firm into different types of debt (including convertible debt), and (preferred) equity while balancing the size of tax shield and distress risk is interesting.

³³ For an overview of the developments of European takeover regulation: see and Goergen, Martynova and Renneboog (2005) and Martynova and Renneboog (2011).

Second, future research should estimate and analyze the shareholder, but especially, the bondholder wealth effects of PTP transactions and investigate why (if at all) these wealth effects differ by corporate governance regime. In addition, other stakeholders such as suppliers or employees can be differentially affected by country-level governance and labour regulations. Multi-country studies should take into account these cross-country differences when investigating the wealth effects of LBOs.

Third, the process of the realization of wealth creation once the firm has been taken private should also attract research interest, as little is known about that LBO stage in particular, apart from the fact that working capital management can create much additional value. With the growing availability of data for private firms, future research should be able to address this issue.

Fourth, future research should address the duration and its determinants of the private status of formerly public firms. Special attention could then be given to international comparisons and the role of going private as a corporate restructuring device in a multi-country setting, as the majority of research has focused on US samples. Moreover, country-specific regulations may considerably affect the duration of LBO firms' private status.

Fifth, there is little non-US research on earnings manipulation in firms prior to a leveraged buyout although the incentives to manage upwards or downwards differ between MBOs and IBOs. The incentive to manipulate earnings may also differ between firms with various levels of financial constraints, or it may affect the likelihood of the firm becoming publicly listed again.

Sixth, most of our knowledge about LBO is confined to public-to-private but more information is available for private-to-private transactions, which calls for additional research. A growing strand of literature is focusing on these private-to-private transactions, but a systematic, multi-country studies are still limited.

References

- Acharya, V.V., Hahn, M. and Kehoe, C., 2009, Corporate governance and value creation: Evidence from private equity, *Review of Financial Studies* 26(2), 368-402.
- Admati, A.R., Pleiderer, P. and Zechner, J., 1994, Large shareholder activism, risk sharing, and financial market equilibrium, *Journal of Political Economy* 102, 1097-1130.
- Aghion, P. and Bolton P., 1992, An incomplete contract approach to financial contracting, *Review of Economic Studies* 59, 473-494.
- Agrawal, A. and Tambe P., 2016. Private equity and workers' career paths: The role of technological change, *Review of Financial Studies, Forthcoming.*
- Amess, K.; Wright, M., 2007, The wage and employment effects of leveraged buyouts in the UK, *International Journal of the Economics of Business*, 14 (2), 179-195.
- Amess, K., Brown, S. and Thompson, S., 2007, Management buyouts, supervision and employee discretion. *Scottish Journal of Political Economy*, 54, 447-474.
- Amess, K. and M. Wright. 2012. Leveraged buyouts, private equity, and jobs. Small Business Economics 38(4), 419-430.
- Amess, K., Stiebale, J., and M. Wright. 2016. The impact of private equity on firms' patenting activity. *European Economic Review* 86, 147-160.
- Amihud, Y., 1989, Leveraged management buy-outs, New York: Dow-Jones Irwin.
- Andrade, G. and Kaplan, S.N., 1998, How costly is financial (not economic) distress? Evidence from highly leveraged transactions that became distressed, *The Journal of Finance* 53, 1443-1492.
- Andrade, G., Mitchell, M., and Stafford, E., 2001, New evidence and perspectives on mergers, *Journal of Economic Perspectives* 15, 103-120.
- Andres, C., Betzer, A., and Hoffman, M., 2003, Going private via LBO shareholder gains in the European market, University of Bonn Working Paper.
- Andres, C., Betzer, A. and Weir, C., 2007. Shareholder wealth gains through better corporate governance—The case of European LBO-transactions, *Financial Markets and Portfolio Management*, 21(4), 403-424.
- Ang, J., Hutton, I., Majadillas, M.A., 2014, Managerial divestment in leveraged buyouts, *European Financial Management* (20) 462-493.
- Ashurst, Morris and Crisp, 2002, Public-to-private takeovers in Germany, Ashurst, Morris, Crisp Investment Banking Briefing.
- Asquith, P. and Wizmann, T.A., 1990, Event risk, covenants and bondholder returns in leveraged buyouts, *Journal of Financial Economics* 27, 195-213.
- Auster, E.R., and Sirower, M.L., 2002, The dynamics of merger and acquisition waves, *Journal of Applied Behavioral Science* 38, 216-244.
- Bae, S.C. and Jo, H., 2002, Consolidating corporate control: divisional versus whole-company leveraged buyouts, *Journal* of *Financial research* 25, 247-262.
- Baker, G. and Wruck, K., 1989, Organizational changes and value creation in leveraged buyouts: The case of the O.M. Scott & Sons company, *Journal of Financial Economics* 25, 163-190.
- Benoit, B., Companies and Finance: UK: Professional expenses prove a deterrent to maintaining stock market exposure: but costs of public-to-private deals can also be considerable. Bertrand Benoit reports, *in The Financial Times of August 31, 1999*, page 18.
- Berle, A.A. Jr. and Means, G.C., 1932, The modern corporation and private property, New York: Macmillan.
- Bharath, S.T. and Dittmar, A. K. 2010, Do firms use private equity to opt out of public markets? *Review of Financial Studies* 23(5), 1771-1818.
- Billett, M.T., Jiang, Z. and Lie, E., 2008, The role of bondholder wealth expropriation in LBO transactions, working paper.
- Block, S.B., 2004, The latest movement to going private: an empirical study, Journal of Applied Finance 14, 36-44.
- Brown, D.T., Fee, C.E. and Thomas, S.E., 2009, Financial leverage and bargaining power with suppliers: Evidence from leveraged buyouts, *Journal of Corporate Finance*, 15(2), 196-211.
- Briston, R.J., Saadouni, B., Mallin, C.A. and Coutts, J.A., 1992, Management buyout announcements and securities returns : a UK study 1984-1989, *Journal of Business Finance and Accounting* 19, 641-655.
- Boucly, Q., Sraer, D., and Thesmar, D., 2011, Growth LBOs, Journal of Financial Economics 102, 432-453.
- Brous, P., 1992, Common stock offerings and earnings expectations: a test of the release of unfavorable information, *Journal of Finance* 47, 1517-1536.
- Bruining, H. and Wright, M., 2002, Entrepreneurial orientation in management buy-outs and the contribution of venture capital. *An International Journal of Entrepreneurial Finance* 4(2), 147-168.
- Bruner, R.F. and Eades, K.M., 1992, The crash of the Revco leveraged buyout: the hypothesis of inadequate capital, *Financial Management* 21, 35-49.
- Bruton, G.D., Keels, J.K. and Scifres, E.L., 2002, Corporate restructuring and performance: an agency perspective on the complete buyout cycle, *Journal of Business Research* 55, 708-724.

- Calcagno, R. and Renneboog, L., 2007, The incentive to give incentives: on the relative seniority of debt claims and managerial compensation, *Journal of Banking and Finance* 31(6), 1795-1815.
- Cao, J. & Lerner, J., 2009, The performance of reverse leveraged buyouts, Journal of Financial Economics, 91(2), 139-157.
- Carney, W.J., 2005, The costs of being public after Sarbanes-Oxley: the irony of going private, Emory Law and Economics Research Paper.
- CMBOR, 2002, Public-to-private buy-outs in the UK and Continental Europe, section 3 in UK Quarterly Review Summer 2002, University of Nottingham: Centre For Management Buy-out Research.
- Cohn, J.B., Mills, L.F., Towery, E.M., 2014. The evolution of capital structure and operating performance after leveraged buyouts: Evidence from US corporate tax returns, *Journal of Financial Economics* 111, 469-494.
- Cook, D.O., Easterwood, J.C. and Martin, J.D., 1992, Bondholder wealth effects of management buyouts, *Financial management* 21, 102-113.
- Copeland, T., Koller, T., and Murrin, J., 2000, Valuation: measuring and managing the value of companies, New York: John Wiley and Sons, Inc.
- Cotter, J. and Peck, S., 2001, The structure of debt and active equity investors: the case of the buyout specialist, *Journal of Financial Economics* 59, 101-147.
- Coustan, H., Leinicke, L.M., Rexford, W.M., and Ostrosky, J.A., 2004, Sarbanes-Oxley: What it means to the market place, *Journal of Accountancy* 197, 43-47.
- Davis, S. and Day, R., 1998, Public-to-private deals: reducing the risk and removing the uncertainty, *UK Venture Capital Journal* 5, 1-6.
- Davis, S.J., Haltiwanger, J.C., Handley, K., Jarmin, R.S., Lerner, J. and Miranda, J., 2014, Private equity, jobs, and productivity, *American Economic Review* 104(12), 3956-3990.
- DeAngelo, H., DeAngelo, L. and Rice, E.M., 1984, Going private: minority freezeouts and stockholder wealth, *Journal of Law and Economics* 27, 367-401.
- DeAngelo, L., 1986, Accounting numbers as market valuation substitutes: a study of management buyouts of public stockholders, *The Accounting Review* 61, 400-420.
- Degeorge, F. and Zeckhauser, R., 1993, The reverse LBO decision and firm performance: theory and evidence, *The Journal of Finance* 48, 1323-1348.
- Denis, D.J., 1994, Organizational form and the consequences of highly leveraged transactions: Kroger's recapitalization and Safeway's LBO, *Journal of Financial Economics* 36, 193-224.
- Denis, D.J. and Denis, D.K., 1995, Causes of financial distress following leveraged recapitalizations, *Journal of Financial Economics* 37, 129-157.
- Demiroglu, C. and C.M. James. 2010. The role of private equity group reputation in LBO financing, *Journal of Financial Economics*, 96(2), 306-330.
- Dicker, A, 1990, Corporate restructuring, London: Euromoney publications.
- Dyck, A. and Zingales, L., 2004, The private benefits of control: An international comparison, *Journal of Finance* 59(2), 537-600.
- Easterbrook, F.H., and Fischel, D.R., 1983, Voting in corporate law, Journal of Law and Economics 26, 395-428.
- Easterwood, J.C., 1998, Divestments and financial distress in leveraged buyouts, *Journal of Banking and Finance* 22, 129-159.
- Easterwood, J.C. and Martin, M., 1992, Bondholder wealth effects of management buyouts, *Financial Management* 21, 30-56.
- Easterwood, J., Singer, R., Seth, A. and Lang, D., 1994, Controlling the conflict of interest in management buyouts, *Review* of *Economics and Statistics* 76, 512-522.
- Edgerton, J. 2012. Agency problems in public firms: Evidence from corporate jets in leveraged buyouts. *Journal of Finance* 67(6), 2187-2213.
- Engel, E., Hayes, R.M., and Wang, X., 2007, The Sarbanes-Oxley act and firms' going private decisions, *Journal of Accounting and Economics* 44(1-2), 116-145.
- Fenn, G.W., Liang, N., and Prowse, S., 1995, The economics of the private equity market, Federal Reserve System Staff Paper.
- Fidrmuc, J.P., Palandri, A., Roosenboom, P. and Van Dijk, D., 2013, When do managers seek private equity backing in public-to-private transactions? *Review of Finance* 17(3), 1099-1139.
- Fischer, P.E. and H. Louis. 2008. Financial reporting and conflicting managerial incentives: the case of management buyouts. *Management Science* 54(10), 1700-1714.
- Fox, I. and Marcus, A., 1992, The causes and consequences of leveraged management buyouts, *Academy of Management Review* 17, 62-85.
- Frankfurter, G.M. and Gunay, E., 1992, Management buy-outs: The sources and sharing of wealth between insiders and outside shareholders, *Quarterly Review of Economics and Finance* 32, 82-95.
- Franks, J., and Mayer, C., 1996, Hostile takeovers in the UK and the correction of managerial failure, *Journal of Financial Economics* 40, 163-181.

- Franks, J., Mayer, C. and Renneboog, L., 2001, Who disciplines management of poorly performing companies?, *Journal of Financial Intermediation* 10, 209-248.
- Fried and Frank, 2003, French usury law does not apply to corporate bonds, Fried, Frank, Harris, Shriver and Jacobson Client Memorandum
- Gilhully, E.A., 1999, Private equity investors in the new European marketplace, in US-German Economic Yearbook 1999, Philadelphia: German-American Chamber of Commerce, Inc.
- Goergen, M. and Renneboog, L., 2004, Shareholder wealth effects of European domestic and cross-border takeover bids, *European Financial Management Journal* 10, 9-45.
- Goergen, M., Martynova, M. and Renneboog, L., 2005, Corporate governance convergence: evidence from takeover regulation reforms in Europe, *Oxford Review of Economic Policy* 21, 243-269.
- Goh, J., Gombola, M., Liu, F.Y. and Chou, D.W., 2002, Going-private restructuring and earnings expectations: a test of the release of favorable information for target firms and industry rivals, Working paper.
- Golbe, D.L., and White, L.J., 1993, Catch a wave: the time series behaviour of mergers, *Review of Economics and Statistics* 75, 493-497.
- Green, S., 1992, The impact of ownership and capital structure on managerial motivation and strategy in management buyouts: a cultural analysis, *Journal of Management Studies* 29, 523-535.
- Grossman, S.J. and Hart, O.D., 1988, One-share one-vote and the market for corporate control, *Journal of Financial Economics* 20, 175-202.
- Guo, S., Hotchkiss, E.S. and Song, W., 2011, Do buyouts (still) create value?, Journal of Finance 66, 479-517.
- Halpern, P., Kieschnick, R. and Rotenberg, W., 1999, On the heterogeneity of leveraged going private transactions, *Review* of *Financial Studies* 12, 281-309.
- Harlow, W.V. and Howe, J.S., 1993, Leveraged buyouts and insider nontrading, Financial Management 22, 109-118.
- Harris, R., Siegel, D., and Wright, M., 2005, Assessing the impact of management buyouts on economic efficiency: plantlevel evidence from the United Kingdom, *Review of Economics and Statistics*, forthcoming
- Heckman, J.J. and Singer, B., 1984, Econometric duration analysis, Journal of Econometrics 24, 63-132.
- Hite, G.L. and Vetsuypens, M.R., 1989, Management buyouts of divisions and shareholder wealth, *Journal of Finance* 44, 953-970.
- Holmstrom, B. and Kaplan, S.N., 2001, Corporate governance and merger activity in the U.S.: making sense of the '80s and '90s, *Journal of Economic Perspectives* 15, 121-144.
- Holmstrom, B. and Kaplan, S.N., 2003, The state of US corporate governance: what's right and what's wrong, *Journal of Applied Corporate Finance* 15, 8-20.
- Holthausen, R.W. and Larcker, D.F., 1996, The financial performance of reverse leveraged buyouts, *Journal of Financial Economics* 42, 293-332.
- Ippolito, R.A., and James, W.H., 1992, LBOs, reversions, and implicit contracts, Journal of Finance 47, 139-167.
- Jarrell, G.A., 1992, The 1980s takeover boom and government regulation, Regulation 15, 44-53.
- Jarrell, G.A. and Poulsen, A., 1987, Shark repellents and stock prices: the effects of antitakeover amendments since 1980, *Journal of Financial Economics* 19, 127-168.
- Jensen, M.C. and Meckling, W., 1976, Theory of the firm: managerial behavior, agency costs and ownership structure, *Journal of Financial Economics* 3, 305-360.
- Jensen, M.C., 1986, Agency costs of free cash flow, corporate finance and takeovers, *American Economic Review* 76, 323-329.
- Jensen, M.C., 1989, The eclipse of the public corporation, Harvard Business Review 67, 61-74.
- Jensen, M.C., Kaplan, S. and Stiglin, L., 1989, Effects of LBOs on tax revenues of the U.S. treasury, *Tax Notes* 42, 727-733.
- Jensen, M.C., 1991, Corporate control and the politics of finance, Journal of Applied Corporate Finance 4, 13-33.
- Jenter, D. and Lewellen, K. 2015, CEO preferences and acquisitions, Journal of Finance 70(6), 2813-2852.
- Jin, L. and Wang, F., 2002, Leveraged buyouts: inception, evolution and future trends, Perspectives 3, 3-22.
- Jones, C.S., 1992, The attitudes of owner-managers towards accounting control systems following management buyout, *Accounting, Organizations and Society* 17, 151-168.
- Kaestner, R. and Liu, F.Y., 1996, Going private restructuring: the role of insider trading, *Journal of Business Finance and Accounting* 23, 779-806.
- Kamar, E., Karaca-Mandic, P., and Talley, E., 2009, Going private decisions and the Sarbanes-Oxley act of 2002: a crosscountry analysis, *Journal of Law, Economics, and Organization* 25(1), 107-133.
- Kaplan, S.N., 1989a, The effects of management buyouts on operating performance and value, *Journal of Financial Economics* 24, 217-254.
- Kaplan, S.N., 1989b, Management buyouts: evidence on taxes as a source of value, Journal of Finance 44, 611-632.
- Kaplan, S.N., 1991, The staying power of leveraged buyouts, Journal of Financial Economics 29, 287-313.
- Kaplan, S.N., 1993, The staying power of leveraged buyouts, Journal of Applied Corporate Finance 6, 15-24.
- Kaplan S.N. and Stein J., 1993, The evolution of buy-out pricing and financial structure in the 1980s, *Quarterly Journal of Economics* 108, 313-359.

Kaplan, S.N., 1997, The evolution of corporate governance: we are all Henry Kravis now, Working paper.

- Kaplan, S.N., and Stromberg, P., 2009, Leveraged Buyouts and Private Equity, *Journal of Economic Perspectives* 23(1): 121–46.
- Kelley, D. and Scott, J., Gekko Echo, 1993, Reason Magazine 24, No. 9, February.
- Kiefer, N.M., 1988, Economic duration data and hazard functions, Journal of Economic Literature 26, 646-679.
- Kieschnick, R.L., 1987, Management buyouts of public corporations: an empirical study, Doctoral dissertation, University of Texas, Austin.
- Kieschnick, R.L., 1989, Management buyouts of public corporations: an analysis of prior characteristics, in: Amihud, Y. (ed.), Leveraged Management Buy-Outs, New York: Dow-Jones Irwin.
- Kieschnick, R.L., 1998, Free cash flow and stockholder gains in going private transactions revisited, *Journal of Business Finance and Accounting* 25, 187-202.
- Kosedag, A. and Lane, W., 2002, Is it free cash flow, tax savings or neither? An empirical confirmation of two leading going-private explanations, *Journal of Business Finance and Accounting* 29, 257-274.
- Lee, C.I., Rosenstein, S., Rangan, N. and Davidson, W.N. III, 1992, Board composition and shareholder wealth: the case of management buyouts, *Financial Management* 21, 58-72.
- Lee, D.S., 1992, Management buyout proposals and inside information, Journal of Finance 47, 1061-1079.
- Lehn, K. and Poulsen, A., 1989, Free cash flow and stockholder gains in going private transactions, *Journal of Finance* 44, 771-788.
- Lehn, K., Netter, J. and Poulsen, A., 1990, Consolidating corporate control: dual class recapitalizations versus leveraged buyouts, *Journal of Financial Economics* 27, 557-580.
- Lerner, J., Sorensen, M., and Stromberg, P., Private equity and long-run investment: The case of innovation. *Journal of Finance* 66(2), 445-477.
- Leuza, C., Triantis, A. and Wang, T.Y., 2008, Why do firms go dark? Causes and economic consequences of voluntary SEC deregistrations, *Journal of Accounting and Economics* 45, 181-208.
- Lichtenberg, F. and Siegel, D., 1990, The effects of leveraged buyouts on productivity and related aspects on firm behavior, *Journal of Financial Economics* 27, 557-580.
- Liebeskind, J., Wiersema, M. and Hansen, G., 1992, LBOs, corporate restructuring, and the incentive-intensity hypothesis, *Financial Management* 21, 73-88.
- Linck, J.S., Netter, J., Shu, T., 2013. Can managers use discretionary accruals to ease financial constraints? Evidence from discretionary accruals prior to investment? *The Accounting Review* (88), 2117-2143.
- Liu, C. and D. Yermack. 2012. Where are the shareholders' mansions? CEOs' home purchases, stock sales, and subsequent company performance. *Corporate Governance: Recent Developments and New Trends*, 3-28.
- Long, W.F. and Ravenscraft, D.J., 1993, The financial performance of whole company LBOs, US Bureau of Census Discussion paper CES 93-16.
- Lovells, 2003, European Private Equity, Lovells Newsletter, March 2003
- Lowenstein, L., 1985, Management buyouts, Columbia Law Review 85, 730-784.
- Mao, Y. and Renneboog, L., 2015, Do managers manipulate earnings prior to management buyouts?, *Journal of Corporate Finance* 35, 43-61.
- Maksimovic, V., Phillips, G., and Yang, L., 2013, Private and public merger waves, Journal of Finance 68(5), 2177-2217.
- Marais, L., Schipper, K. and Smith, A., 1989, Wealth effects of going private for senior securities, *Journal of Financial Economics* 23, 155-191.
- Martynova, M., and Renneboog, L., 2008a, A century of corporate takeovers: What have we learned and where do we stand? *Journal of Corporate Finance* 15(3), 290-315.
- Martynova, M. and L. Renneboog, 2008b, Spillover of Corporate Governance Standards in Cross-Border Mergers and Acquisitions, *Journal of Corporate Finance* 14, 200-223.
- Martynova, M. and L. Renneboog, 2009, What Determines the Financing Decision in Corporate Takeovers: Cost of Capital, Agency Problems, or the Means of Payment?, *Journal of Corporate Finance* 15 (3), 290-315.
- Martynova, M. and L. Renneboog, 2011a, Evidence on the International Evolution and Convergence of Corporate Governance Regulations, *Journal of Corporate Finance* 17 (5), 1531-1557.
- Martynova, M. and L. Renneboog, 2011b, The Performance of the European Market for Corporate Control: Evidence from the 5th Takeover Wave, *European Financial Management* 17 (2), 208-260.Martynova, M. and L. Renneboog, 2013, An International Corporate Governance Index, in M. Wright, D. Siegel, K. Keasey, I. Filatotchev (eds.), Handbook of Corporate Governance, Oxford University Press, 97-131.
- Masulis, R., 1980, The effects of capital structure on changes on security prices: a study of exchange offers, *Journal of Financial Economics*, 8, 139-178.
- Maug, E., 1998, Large shareholders as monitors: is there a trade-off between liquidity and control? *Journal of Finance* 53, 65-98.
- Maupin, R.J., Bidwell, C.M. and Ortegren, A.K., 1984, An empirical investigation of the characteristics of publicly quoted corporations that change to closely held ownership through management buyouts, *Journal of Business Finance and Accounting* 11, 435-450.

- McCahery, J. and Renneboog, L (2004), The economics of takeover regulation, in G. Ferrarini, K. Hopt, J. Winter and E. Wymeersch (eds.), Reforming Company and Takeover Law in Europe, Oxford: Oxford University Press.
- McConnell, J.J. and Servaes, H., 1990, Additional evidence on equity ownership and corporate value, *Journal of Financial Economics* 27, 595-612.
- Mehran, H. and Peristiani, S., 2010, Financial visibility and the decision to go private, *Review of Financial Studies* 23(2), 519-547.
- Mian, S. and Rosenfeld, J., 1993, Takeover activity and the long run performance of reverse leveraged buyouts, *Financial Management* 22, 47-57.
- Michel, A. and Shaked, I., 1986, Takeover madness: corporate America fights back, New York: John Wiley and Sons.

Miller, G.P., 2000, Takeovers: English and American, European Financial Management 6, 533-541.

- Mitchell, M. and Mulherin, H., 1996, The impact of industry shocks on takeover and restructuring activity, *Journal of Financial Economics*, 193-229
- Morck, R., Shleifer, A. and Vishny, R.W., 1988a, Management ownership and market valuation; an empirical analysis, *Journal of Financial Economics* 20, 293-315.
- Murphy, K.J., 1985, Corporate performance and managerial remuneration: an empirical analysis, *Journal of Accounting* and *Economics* 7, 11-42.
- Muscarella, C.J. and Vetsuypens, M.R., 1990, Efficiency and organizational structure: a study of reverse LBOs, *Journal of Finance* 45, 1389-1413.
- Officer, M.S., Ozbas, O., and Sensoy, B.A. 2010. Club deals in leveraged buyouts. *Journal of Financial Economics* 98, 214-240.
- Opler T.C., 1992, Operating performance in leveraged buyouts: evidence from 1985-1989, *Financial Management* 21, 27-34.
- Opler, T. and Titman, S., 1993, The determinants of leveraged buyout activity, free cash flow versus financial distress costs, *Journal of Finance* 48, 1985-1999.
- Oxman, J. and Yildirim, Y., 2007, Evidence of competition in the leveraged buyout market, SSRN working paper. Available at SSRN: http://ssrn.com/abstract=972060.
- Palepu, K.G., 1990, Consequences of leveraged buyouts, Journal of Financial Economics 27, 247-262.
- Perino, M.A., 2003, American Corporate Reform Abroad: Sarbanes-Oxley and the foreign private issuer, *European Business Organization Law Review* 4, 213-244.
- Perry, S., Williams, T., 1994, Earnings management preceding management buyout offers, *Journal of Accounting and Economics* (18), 157-179.
- Pound, J., 1987, The effects of antitakeover amendments on takeover activity: some direct evidence, *Journal of Law and Economics* 30, 353-367.
- Pye, R.P., 2006, The asset management industry in the EU zone, Universidad Esan working paper.
- Rappaport, A., 1990, The staying power of the public corporation, Harvard Business Review 68, 96-104.
- Renneboog, L., Simons, T., and Wright, M., 2007, Why do firms go private in the UK?, *Journal of Corporate Finance* 13, 591-628.
- Renneboog, L. and Szilagyi, P., 2008, Corporate restructuring and bondholder wealth, *European Financial Management* 14(4), 792-819.
- Renneboog, L., Szilagyi, P., and Vansteenkiste, C., 2017, Creditor Rights, Claims Enforcement, and Bond Performance in Mergers and Acquisitions, *Journal of International Business Studies*, forthcoming.
- Renneboog, L. and Szilagyi, P., 2017, How relevant is payout policy under low shareholder protection?, Journal of International Financial Markets, Institutions & Money 44, forthcoming.
- Ribstein, L.E., 2003, International implications of Sarbanes-Oxley: raising the rent on US law, *Journal of Corporate Law Studies* 3, 299-327.
- Ritter, J., 1991, The long-run underperformance of initial public offerings, Journal of Finance 46, 3-27.
- Robbie, K. and Wright, M., 1995, Managerial and ownership succession and corporate restructuring: the case of management buy-ins, *Journal of Management Studies* 32, 527-549.
- Ross, S.A., 1977, The determination of capital structure: the incentive signaling approach, *Bell Journal of Economics* 8, 249-259.
- Sappington, D., 1991, Incentives in principal agent relationships, Journal of Economic Perspectives 3, 45-66.
- Schadler, F.P. and Karns, J.E., 1990, The unethical exploitation of shareholders in management buyout transactions, *Journal of Business Ethics* 9, 595-602.
- Scott, J., 2000, Drexel Burnham Lambert: A ten-year retrospective, Working paper presented at the Austrian Scholar's Conference March 23-24, 2000.
- Shivdasani, A. and Wang, Y., 2011, Did structured credit fuel the LBO boom? Journal of Finance 66(4), 1291-1328.

Shleifer, A. and Summers, C.H., 1988, Breach of trust in hostile takeovers, chapter 2 in Auerbach, A.J., ed., Corporate takeovers: causes and consequences, Chicago: University of Chicago Press.

Shleifer, A. and Vishny, R.W., 1991, The takeover wave of the 1980s, *Journal of Applied Corporate Finance* 4, 49-56. Shleifer, A. and Vishny, R., 1990, The takeover wave of the 1980s, *Science*, 745-749.

- Singh, H., 1990. Management buyouts: Distinguishing characteristics and operating changes prior to public offering, *Strategic Management Journal* 11, 111-129.
- Slovin, M.B., Sushka, M.E. and Bendeck, Y.M., 1991, The intra-industry effects of going-private proposals, *Journal of Finance* 46, 1537-1550.
- Smart, S.B. and Waldfogel, J., 1994, Measuring the effect of restructuring on corporate performance: the case of management buyouts, *Review of Economics and Statistics* 76, 503-511.
- Smit, H.T.J., and Van Den Berg, W.A., 2006, Private equity waves, Tinbergen working paper.
- Smith, A., The wealth of nations, 1776, Glasgow (ed. 1976).
- Smith, A., 1990, Corporate ownership structure and performance: the case of management buyouts, *Journal of Financial Economics* 27, 704-739.
- Strömberg, P., 2007, The new demography of private equity, SIFR working paper.
- Toms, S. and Wright, M., 2004, Divergence and Convergence within Anglo-American Corporate Governance Systems: Evidence from the US and UK 1950-2000, *Business History* 47(2), 267-295.
- Torabzadeh, K.M. and Bertin, W.J., 1987, Leveraged buyouts and shareholder wealth, *Journal of Financial Research* 10, 313-319.
- Travlos, N.G. and Cornett, M.M., 1993, Going private buyouts and determinants of shareholders' returns, *Journal of Accounting, Auditing and Finance* 8, 1-25.
- Ulissi, R., 2000, Company law reform in Italy: an overview of current initiatives, in Company law review in OECD countries: a comparative outlook of current trends (OECD publication).
- Valkama, P., Maula, M., Nikoskelainen, E., and M. Wright. 2013. Drivers of holding period firm-level returns in private equity-backed buyouts. *Journal of Banking & Finance* 37(7), 2378-2391.
- Van de Gucht, L.M., and Moore, W.T., 1998, Predicting the duration and reversal probability of leveraged buyouts, *Journal of Empirical Finance* 5, 299-315.
- Warga, A. and Welch, I., 1993, Bondholder losses in leveraged buyouts, The Review of Financial Studies 6, 959-982.
- Wells, B.P., Cox, L.A., and Gaver, K.M., 1995, Free cash flows in the life insurance industry, *Journal of Risk and Insurance* 62, 50-66.
- Weinstein, M., 1983, Bond systematic risk and the option pricing model, Journal of Finance 38, 1415-1430.
- Weir, C., Laing, D., Wright, M. and Burrows, A., 2004, Financial distress costs, incentive realignment, private equity and the decision to go private: public to private activity in the UK, Working Paper, University of Nottingham.
- Weir, C., Laing, D. and Wright, M., 2005a, Incentive effects, monitoring mechanisms and the threat from the market for corporate control: an analysis of the factors affecting public to private transactions in the UK. *Journal of Business Finance and Accounting* 32(5-6), 909-943.
- Weir, C., Laing, D., Wright, M., 2005b, Undervaluation, private information, agency costs and the decision to go private, *Applied Financial Economics* 15, 947-961.
- Weston, J.F., Chung, K.S and Siu, J.A., 1998, Takeovers, restructuring and corporate governance, second edition, New York: Prentice-Hall.
- Wilson, N., Wright, M., Siegel, D.S., and Scholes, L. 2012. Private equity portfolio company performance during the global recession, *Journal of Corporate Finance* 18(1), 193-205.
- Wilson, N., and M. Wright. 2013. Private equity, buy-outs, and insolvency risk. Journal of Business, Finance, & Accounting 40 (7-8), 949-990.
- Wright, M., Thompson, S., Chiplin, B. and Robbie, K., 1991, Buy-ins and buy-outs: new strategies in corporate management, London: Graham & Trotman Ltd.
- Wright, M., Robbie, K., Thompson, S. and Starkey, K., 1994, Longevity and the life-cycle of management buy-outs, *Strategic Management Journal* 15, 215-227.
- Wright, M., Thompson, S., Robbie, K. and Wong P., 1995, Management buy-outs in the short and long term, *Journal of Business Finance and Accounting* 22, 461-483.
- Wright, M., Wilson, N., Robbie, K. and Ennew, C., 1996, An analysis of management buy-out failure, *Managerial and Decision Economics* 17, 57-70.
- Wright, M., Hoskissen, R.E., Busenitz, L.W. and Dial, J., 2000, Entrepreneurial growth through privatization: the upside of management buyouts, *The Academy of Management Journal* 25, 591-601.
- Wright, M., Renneboog, L., Scholes, L., and Simons, T., 2006, Leveraged buyouts in the UK and Continental Europe, *Journal of Applied Corporate Finance* 18, 38-55.
- Wruck, K.H., 1991, What really went wrong at Revco?, Journal of Applied Corporate Finance 4, 79-92.
- Wu, Y.U., 1997, Management buyouts and earnings management, Journal of Accounting and Finance 12: 373-389.
- Yago, G., Junk bonds: how high-yield securities restructured corporate America, 1990, Oxford: Oxford University Press. Yin, R.K., 1989, Case study research: design and methods, London: Sage.
- Zahra, S.A., 1995, Corporate entrepreneurship and financial performance: the case of management leveraged buyouts, *Journal of Business Venturing* 10, 225-247.

Figure 1: The theoretical framework on the public-to-private literature

	Shareholder-related ag	ency Other hy	potheses	-	
	 cost hypotheses Incentive realignment Control Free cash flow 	WealthTax benTransac	efit	• Takeov • Underv	er defense aluation
Four strands of	Offer V	De	listing	Exit	
empirical literature	INTENT	IMPACT		DCESS	DURATION
Data	of large sample of firms going private • A control sample of	 Selling shareholder wealth gain data for large sample of firms going private Characteristics of firm going private 	studies, lar for quantit • Data on (u performan	ge sample data ative studies	
Methodologies	•	Event studyPremiums analysis	• Quantitativ • Case studio		• Hazard functions
E conom etric challenges	• Can the model accurately distinguish between LBOs and leveraged recapitalizations?	 Determination of announcement date Non-uniformity of eva across observations Determination of anticipation window Definition of "final" takeover share price 		Os ta availability companies of expected ce for industry	 Availability of sufficiently large sample sizes (for Europe) Accounting for attrition bias

Hypotheses on shareholder wealth gains in public-to-private transactions

Figure 2: US public-to-private activity

This figure shows the number of public-to-private transactions (left hand scale) and the value in million USD (right hand scale). Source: SDC Global Platinum and own calculations.

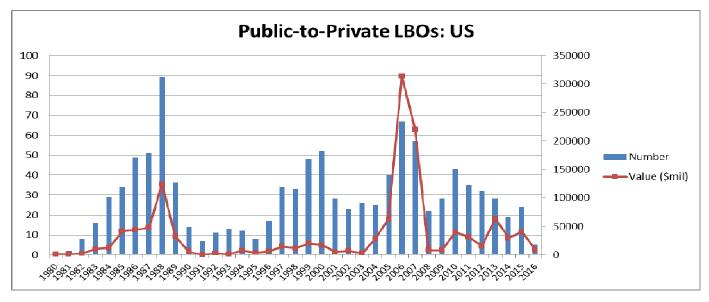


Figure 3: UK public-to-private activity

This figure shows the number of public-to-private transactions (left hand scale) and the value in million USD (right hand scale). Source: SDC Global Platinum and own calculations.

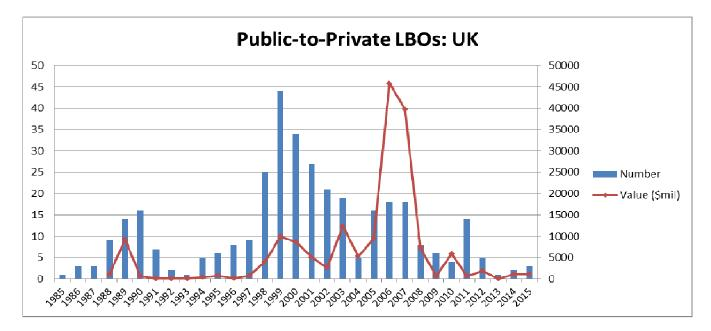


Figure 4: Continental European public-to-private activity

This figure shows the number of public-to-private transactions (left hand scale) and the value in million USD (right hand scale). Source: SDC Global Platinum and own calculations.

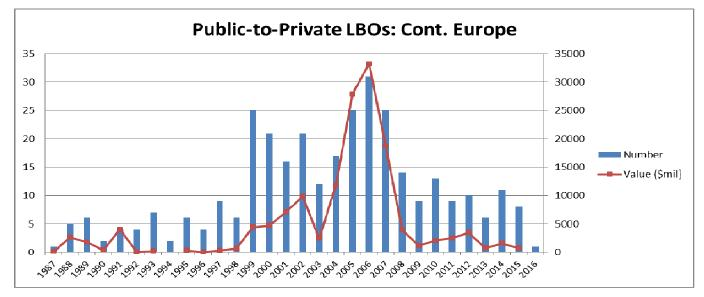


Table 1: Summary of definitions of public-to-private terms

Term	Definition
LBO	Leveraged buyout. An acquisition in which a non-strategic bidder acquires a listed or non-listed company, utilizing funds containing a proportion of debt substantially beyond the industry average. In case the acquired company is listed, it is subsequently de-listed and remains private for short to medium period of time
МВО	Management buyout. An LBO in which the target company's existing management bids for the control of the firm, often supported by a third-party private-equity investor
MBI	Management buyin. An LBO in which an outside management team acquires (often backed by a third-party private-equity investor) a company and replaces the incumbent management team
BIMBO	Buyin management buyout. An LBO in which the bidding team comprises members of the incumbent management team and externally-hired managers, often alongside a third-party private-equity investor
IBO	Institutional buyin. An LBO in which an institutional investor or private-equity house acquires a company. Incumbent management can be retained and may be rewarded with equity participations
RLBO	A transaction in which a firm that was previously taken private reobtains public status through a secondary initial public offering (SIPO)

Table 2: The bondholder wealth effects in public-to-private transactions

This table shows the estimated bondholder losses of the total public debt. Losses are calculated using an event study methodology. The benchmark returns used in the market models is specified. N is the number of different bonds that were used in the analysis (some were issued by the same company). *** ,** , * stand for significance at the 1, 5 and 10% level, respectively.

Study	Sample period/ country	Obs.	Deal Type	Event window	Loss/ Gain to bondholders	Benchmark
Marais, Schipper and Smith (1989)	1974-85 US	33	ALL	[-69,0] days	0.00%	Dow Jones Bond index
Asquith and Wizman (1990)	1980-88 US	199	ALL	[0,1] month	-1.1%**	Shearson-Lehman-Hutton bond index
Cook, Easterwood and Martin (1992)	1981-89 US	62	MBO	[0,1] month	-2.56%**	Shearson-Lehman-Hutton bond index
Travlos and Cornett (1993)	1975-83 US	10	ALL	[-1,0] days	-1.08%*	CRSP equally weighted index.
Warga and Welch (1993)	1985-1989 US	36	ALL	[-2,2] months	-5.00%**	Rating and maturity weighted Lehman Bond Index
Billett, Jiang and Lie (2008)	1991-2006 US	39 (without covenant protection) 10 (with covenant protection)	ALL	[-1,0] months	-6.76%*** +2.30%	Rating and maturity weighted Lehman Bond Index

Hypothesis	Description	Source of theory underlying the hypothesis
Incentive re-alignment	Shareholder wealth gains from going private result from a system of incentives providing higher rewards for managers acting in line with the investors' interests.	Smith (1776) Berle and Means (1932) Jensen and Meckling (1976)
Free cash flow	Shareholder wealth gains from going private result from debt-induced mechanisms forcing managers to pay out free cash flows	Jensen and Meckling (1976)
Control	Shareholder wealth gains from going private result from an improved monitoring system imposed on the management team	Grossman and Hart (1988) Easterbrook and Fischel (1983) DeAngelo et al. (1984)
Wealth transfers	Shareholder wealth gains from going private result from the expropriation of pre-transaction bondholders, employees, or other stakeholders	Weinstein (1983) Shleifer and Summers (1988)
Tax benefit	Shareholder wealth gains from going private result from tax benefits brought about by the financial structure underlying the transaction	Lowenstein (1985) Kaplan (1989b)
Transaction costs	Shareholder wealth gains from going private result from the elimination of the direct and indirect costs associated with a listing on the stock exchange	DeAngelo et al. (1984) Mehran and Peristiani (2010)
Takeover defence	Shareholder wealth gains from going private result from the management team's willingness to pay a premium to buy out other shareholders in order to retain control	Michel and Shaked (1986).
Undervaluation	Shareholder wealth gains from going private result from the fact that the assets are undervalued (in the eyes of the acquiring party)	Ross (1977) Kieschnick (1987) Lehn, Netter and Poulsen (1990) Fischer and Louis (2008)

Table 3: Overview of hypotheses on wealth gains from public-to-private transactions

Table 4: Summary of previous empirical results for the first strand of literature: Intent This table shows the studies that refer to strand 1 of public-to-private research. Yes = supportive, No = unsupportive, Inconcl. = inconclusive. Transaction type refers to which types of deals were considered in the paper: ALL = all going private deals. MBO = MBO deals only

Study	Sample period/ country	Obs.	Transaction type	Econometric technique	Tax	Incentive realignment	Control	Free cash flow	Wealth transfer	Transaction costs	Takeover defence	Under- valuation
Maupin, Bidwell and Ortegren (1984)	1972-83 US	63	MBO	Discriminant analysis	-	No	-	No	-	-	-	Yes
Lehn and Poulsen (1989)	1981-85 US	102	ALL	Logistic regressions	No	-	-	Yes	-	-	Inconcl.	No
Kieschnick (1989)	1980-87 US	263	MBO	Logistic regressions	No	-	-	No	-	No	-	Yes
Kieschnick (1998)	1980-87 US	263	ALL	Logistic regressions	Yes	-	-	No	-	-	Yes	No
Ippolito and James (1992)	1980-87 US	169	ALL	Logistic regressions	-	-	-	Inconcl	Inconcl	-	-	-
Opler and Titman (1993)	1980-90 US	180	ALL	Logistic regressions	No	-	-	Yes	-	-	-	-
Halpern, Kieschnick and Rotenberg (1999)	1981-85 US	126	ALL	Multinomial Logistic regr.	Yes	No	-	No	-	-	Yes	-
Kosedag and Lane (2002)	1980-96 US	21	ALL	Logistic regressions	Yes	-	-	No	-	-	-	-
Weir, Laing, Wright and Burrows (2004)	1998-01 UK	117	ALL	Logistic regressions	-	Inconcl.	No	No	-	-	-	-
Weir, Laing and Wright (2005a)	1998-00 UK	95	ALL	Logistic regressions	No	Yes	Yes	No	-	-	No	-
Weir, Laing and Wright (2005b)	1998-00 UK	84	ALL	Logistic regressions	No	Yes	Yes	No			No	Yes

Table 4 continued

Study	Sample period/ country	Obs.	Transaction type	Econometric technique	Tax	Incentive realignment	Control	Free cash flow	Wealth transfer	Transaction costs	Takeover defence	Under- valuation
Billett, Jiang and Lie (2008)	1980-06 US	562	ALL	Logistic regression	-	-	-	Yes	Yes	-	-	Yes
Mehran and Peristiani (2010)	1990-07 US	169	ALL	Hazard model	No	-	-	Yes	Yes	Yes	-	No
Bharath and Dittmar (2010)	1980-04 US	1,377	ALL	Hazard model	-	-	-	Yes	-	Yes	-	Yes
Fidrmuc, Roosenboom, and Dijk (2013)	1997-03 UK	33 37	Pure MBOs PE MBOs	Multinomial logit model	No No	-	- -	Yes No	- -	No No	Yes Yes	Yes Yes

Table 5: Cumulative average abnormal returns in event studies of public-to-private transactions

This table shows all papers that estimate the shareholder wealth effects using event study analysis. ***, **, * stand for statistical significant at the 1, 5 and 10% level, respectively. ALL = all going private deals. MBO = MBO deals only

Study	Sample period/ country	Type of Deal	Event window	Obs.	CAAR
DeAngelo, DeAngelo and Rice (1984)	1973-80	ALL	-1,0 days	72	22.27%***
Dealigeto, Dealigeto and Rice (1964)	US	ALL	-10,10 days	72	28.05%***
Torabzadeh and Bertin (1987)	1982-85	ALL	-1,0 months	48	18.64%***
Torabladen and Dertin (1987)	US	ALL	-1,1 months	48	20.57%***
Lehn and Poulsen (1989)	1980-87	ALL	-1,1 days	244	16.30%***
Elenn and Foursen (1909)	US	TILL	-10,10 days	244	19.90% ^{***}
Amihud (1989)	1983-86	MBO	-20,0 days	15	19.60% ^{***}
Ammud (1969)	US	MDO	-20,0 days	15	17.0070
Kaplan (1989a)	1980-85	MBO	-40,60 days	76	26.00%***
Kapian (1969a)	US	MDO	-40,00 days	70	20.0070
Marais, Schipper and Smith (1989)	1974-85	ALL	0,1 days	80	13.00%***
Waras, Sempler and Smith (1909)	US	THEE	-69,1 days	80	22.00%***
Slovin, Sushka and Bendeck (1991)	1980-88	ALL	-1,0 days	128	17.35%***
Slovin, Susika and Dendeck (1991)	US	ALL	-15,15 days	128	24.86%***
Lee (1992)	1973-89	MBO	-1,0 days	114	14.90% ^{***}
Lee (17)2)	US	MDO	-69, 0 days	114	22.40%***
Frankfurter and Gunay (1992)	1979-84	MBO	-50,50 days	110	27.32%***
Trankfurter and Gunay (1992)	US	MDO	-1,0 days	110	17.24%***
Travlos and Cornett (1993)	1975-83	ALL	-1,0 days	56	16.20% ^{***}
Travios and Contex (1995)	US	ALL	-10,10 days	56	19.24% ^{***}
Lee, Rosenstein, Rangan and Davidson (1992)	1983-89	MBO	-1,0 days	50	19.24% 17.84% ^{***}
Lee, Rosenstein, Rangan and Davidson (1992)	US	WIDO	-5,0 days	50	20.96%***
Van de Gucht and Moore (1998)	1980-92	ALL	-1, 1 days	187	20.90% 15.60% ^{***}
vali de Oucht and Moore (1998)	US	ALL	-10,10 days	187	20.20%***
Goh, Gombola, Liu and Chou (2002)	1980-96	ALL	-20,1 days	323	20.20% 21.31%***
Goli, Goliloola, Elu allu Chou (2002)	US	ALL	0,1 days	323	12.68%***
	03		0,1 days	323	
Andres, Betzer, and Hoffmann (2003)	1996-02	ALL	-1,1 days	99	15.78%***
	EU		-15,15 days	99	21.89%***
Renneboog, Simons and Wright (2007)	1997-03	ALL	-1,0 days	177	22.68%***
	UK		-5,5 days	177	25.53%***
			-40,40 days	177	29.28%***
Billett, Jiang and Lie (2008)	1980-1990	ALL	-60, 3 days	195	28.74%
	1991-2006			212	24.13%
	US				
Brown, Fee and Thomas (2009)	1980-2001	ALL	-1,1 days	352	18.58%***
	US		-		
Officer, Ozbas, and Sensoy (2010)	1984-2007	ALL (club)	-1,1 days	70	11.45%
,, , , , , , , , , , , , , , , , , , , ,	US	ALL (sole)	1,1 du j 5	128	18.26%
Fidrmuc, Palandri, Roosenboom, and van Dijk (201	3) 1997-2003	Pure MBO	-1,1 days	33	21.04%
,	UK	PEMBO	1,1 aujo	37	19.30%

Table 6: Premiums paid above market price to take a firm private

This table shows all papers that estimate the shareholder wealth effects of going private through premiums analysis. The results are not independent due to partially overlapping samples. ***, **, * stand for statistical significant at the 1, 5 and 10% level, respectively.

ALL = all going private deals. MBO = MBO deals only.

Study	Sample period/	Type of	Anticipation	Obs.	Mean
	Country	deal	Window		Premium offered
DeAngelo, DeAngelo and Rice (1984)	1973-80 US	ALL	40 days	72	56.3%
Lowenstein (1985)	1979-84 US	MBO	30 days	28	56.0%
Lehn and Poulsen (1989)	1980-87 US	ALL	20 days	257	36.1%
Amihud (1989)	1983-86 US	MBO	20 days	15	42.9%
Kaplan (1989a, 1989b)	1980-85 US	MBO	2 months	76	42.3%
Asquith and Wizman (1990)	1980-88 US	ALL	1 day	47	37.9%
Harlow and Howe (1993)	1980-89 US	ALL	20 days	121	44.9%
Travlos and Cornett (1993)	1975-83 US	ALL	1 month	56	41.9%
Easterwood, Singer, Seth and Lang (1994)	1978-88 US	MBO	20 days	184	32.9%
Weir, Laing and Wright (2005a)	1998-2000 UK	ALL	1 month	95	44.9%
Renneboog, Simons and Wright (2007)	1997-2003 UK	ALL	20 days	177	41.00%
Guo, Hotchkiss and Song (2011)	1990-2006	ALL	1 month	192	29.2%
Officer, Ozbas, and Sensoy (2010)	US 1984-2007 US	ALL (club) ALL (sole)	250 days	70 128	24.04% 36.11%
Fidrmuc, Palandri, Roosenboom, and van Dijk (2013)	1997-2003 UK	Pure MBO PE MBO	2 months	33 37	38.68% 39.10%

Table 7: Summary of the second strand of the literature: Impact

This table shows the most important papers that deal with strand 2 of public-to-private research. Yes = supportive, No = unsupportive, Inconcl. = inconclusive. All estimated shareholder wealth effects from Table 3 and 4 are reproduced here. ***, **, * stand for statistically significant at the 1, 5 and 10% level, respectively. ALL = all going private deals, MBO = MBO deals only, FCF = Free Cash Flow hypothesis, Bidder Comp. = Bidder competition.

Study	Sample period/ country	Obs.	Type of deal	Event window	CAR	Anticipation Window	Premium	Tax	Incentive Realignm.	Control	FCF	Wealth Transfer	Trans. Cost	Defen- sive	Under- Val.	Bidder Comp.
DeAngelo, DeAngelo and Rice (1984)	1973-80 US	72	ALL	-1,0 days -10,10 days	22.27% ^{***} 28.05% ^{***}	40 days	56.3%	-	Inconcl.	Inconcl.	-	-	-	-	-	-
Lowenstein (1985)	1979-84	28	MBO	-	-	30 days	56.0%	-	-	-	-	-	-	-	-	Yes
Torabzadeh and Bertin (1987)	1982-85 US	48	ALL	-1,0 months -1,1 months	18.64%*** 20.57%***	-	-	-	-	-	-	-	-	-	-	-
Lehn and Poulsen (1989)	1980-87 US	244	ALL	-1,1 days -10,10 days	16.30%*** 19.90%***	20 days	36.1%	No	-	-	Yes	-	-	-	-	-
Amihud (1989)	1983-86 US	15	MBO	-20,0 days	19.60%***	20 days	42.9%	-	-	-	-	-	-	-	-	Yes
Kaplan (1989a , 1989b)	1980-85 US	76	MBO	-40,60 days	26.00%****	40 days	42.3%	Yes	-	-	-	-	-	-	-	-
Marais, Schipper and Smith (1989)	1974-85 US	80	ALL	0,1 days -69,1 days	13.00%*** 22.00%***	-	-	-	-	-	-	No	-	-	-	-
Asquith and Wizman (1990)	1980-88 US	47	ALL	-	-	1 day	37.9%	-	-	-	-	No	-	-	-	-
Lee (1992)	1973-89 US	114	MBO	-1,0 days -69, 0 days	14.90% ^{****} 22.40% ^{****}	-	-	-	-	-	-	-	-	-	No	-
Lee, Rosenstein, Rangan and Davidson (1992)	1983-89 US	50	MBO	-1,0 days -5,0 days	17.84%*** 20.96%***	-	-	-	-	-	-	-	-	-	-	Yes
Frankfurter and Gunay (1992)	1979-84 US	110	MBO	-50,50 days -1,0 days	27.32% ^{***} 17.24% ^{***}	-	-	Yes	No	-	Yes	-	-	-	-	-

Table 7 con	tinued
-------------	--------

Study	Sample period/ country	Obs.	Type of deal	Event window	CAR	Anticipatior Window	Premium	Tax	Incentive Realignm.	Control	FCF	Wealth Transfer	Trans. Cost	Defen- sive	Under- Val.	Bidder Comp.
Travlos and Cornett (1993)	1975-83 US	56	ALL	-1,0 days -10,10 days	16.20% ^{***} 19.24% ^{***}	1 month	41.9%	Inconcl.	Inconcl.	Inconcl	Inconcl.	No	No	-	Yes	-
Harlow and Howe (1993)	1980-89 US	121	ALL	-	-	20 days	44.9%	-	-	-	-	-	-	-	Yes	-
Easterwood, Singer, Seth and Lang (1994)	1978-88 US	184	MBO	-	-	20 days	32.9%	-	-	-	-	-	-	-	-	Yes
Halpern, Kieschnick and Rotenberg (1999)	1981-85 US	126	ALL	-	-	-	Not mentione d	No	No	-	No	-	-	-	-	Yes
Goh, Gombola, Liu and Chou (2002)	1980-96 US	323	ALL	-20,1 days 0,1 days	21.31% ^{***} 12.68% ^{***}	-	-	-	-	-	-	-	-	-	Yes	-
Andres, Betzer, and Hoffmann (2003)	1996-02 EU	99	ALL	-1,1 days -15,15 days	15.78% ^{***} 21.89% ^{***}	-	-	No	No	Yes	No	No	-	-	Yes	-
Renneboog, Simons and Wright (2007)	1997-03 UK	177	ALL	-1,0 days -5,5 days -40,40 days	22.68% *** 25.53% *** 29.28% ***	20 days	41.0%	No	Yes	Yes	No	-	Yes	No	Yes	Yes
Andres, Betzer and Weir (2007)	1997-05 EU	115	ALL	-30, 30 days	24.20%***	250 days	-	-	No	Yes	No	-	-	-	Yes	-
Oxman and Yildirim (2007)	1986-05 US	164	ALL	-	-	-	29.2% (small) 33.8% (big)	No	-	-	Yes	-	-	-	Yes	-
Officer, Ozbas, and Sensoy (2010)	1984-07 US	198	ALL	-1,1 days	-	250 days	-	-	-	Yes	-	-	-	-	Yes	Yes

Table 8: Post-Buyout Employment Effects

This table shows all papers that consider the effects of going private on the target firms' employees, in terms of wages and lay-offs. LBO = all leveraged buy-out deals. MBO = management buy-out deals only. MBI = management buy-in deals only.

Study	Sample period/	Туре	Obs.	Operating	Change in	Wages
-	Country	of deal		Performance	Employee Base	-
Kaplan (1989a)	1980-1986, US	MBO	76	Incr.	Incr. (0.9%)	-
Muscarella and Vetsuypens (1990)	1976-1987, US	LBO	26	Incr.	Decr. (-0.6%)	-
Smith (1990)	1977-1986, US	MBO	58	Incr.	Incr. (+2.0%)	-
Lichtenberg and Siegel (1990)	1983-1986, US	LBO	1,108	Incr.	-	Incr. (+3.6%) if prod. worker Decr. (-5.2%) if nonprod. worker
Amess and Wright (2007)	1999-2004, UK	MBO	1,014	Insign.	Incr. (+0.51%)	Decr (-0.31%)
		MBI	336	Incr.	Decr. (-0.81%)	Decr (-0.97%)
Amess and Wright (2012)	1993-2004, UK	LBO	533	-	Insign.	-
Davis et al. (2014)	1980-2005, US (incl.private-to- private)	LBO	150,000	Incr.	Decr. (-6.0%)	Decr. (-2.4%)
Agrawal and Tambe (2016)	1995-2010, US	LBO	4,193	-	Incr	Incr. (+8.9%)

Table 9: Summary of the third strand of literature: Process

This table shows the most important papers that deal with strand 3 of the public-to-private research. Yes = supportive, No = unsupportive, Inconcl. = inconclusive. Type of deal ALL refers to all going private transactions, MBO and MBI stands for management buyout and management buyin transactions, respectively.

Study	Sample period/ country	Ν	Transaction type	Tax	Incentive realignment	Control	Free cash flow	Wealth transfer	Transaction costs	Takeover defence	Under- valuation
Kaplan (1989a)	1980-85US	76	MBO	-	Yes	-	-	No	-	-	No
Baker and Wruck (1989)	1986 US	1 case	MBO	-	Yes	Yes	Yes	No	-	-	No
Smith (1990)	1977-86 US	58	MBO	-	Yes	-	-	No	-	-	No
Muscarella and Vetsuypens (1990)	1973-85 US	151	MBO	-	Yes	Yes	-	No	-	-	Yes
Lichtenberg and Siegel (1990)	1981-86 US	244	ALL	-	-	Yes	-	No	-	-	-
Jones (1992)	1984-85 US	17	MBO	-	Yes	-	-	-	-	-	-
Opler (1992)	1985-89 US	45	ALL	Yes	Yes	-	-	-	-	-	Inconcl.
Liebeskind, Wiersema and Hansen (1992)	1980-84 US	33	ALL	-	Yes	-	-	-	-	-	-
Green (1992)	1980-84 UK	8 cases	MBO	-	No	-	-	-	-	-	-

Table 9 continued

Study	Sample period/ Country	Ν	Transaction type	Tax	Incentive realignment	Control	Free cash flow	Wealth transfer	Transaction costs	Takeover defence	Under- valuation
Long and Ravenscraft (1993)	1978-89 US	48	ALL	Yes	-	-	Yes	-	-	-	-
Denis (1994)	1986 US	2 cases	LBO	-	Yes	Yes	Yes	-	-	-	No
Zahra (1995)	1992 US	47	ALL	-	Inconcl.	Inconcl.	Inconcl.	-	-	-	-
Robbie and Wright (1995)	1987-89 UK	5 cases	MBI	-	Yes	Yes	-	-	-	-	Yes
Holthausen and Larcker (1996)	1983-88 US	90	ALL	-	Yes	-	No	-	-	-	-
Bruton, Keels and Scifres (2002)	1980-88 US	39	ALL	-	Yes	-	-	-	-	-	-
Harris, Siegel and Wright (2005)	1994-1998 UK	35752 (establishm ents)	MBO	-	Yes	-	-	-	-	-	-
Guo, Hotchkiss, and Song (2011)	1900-2006 US	192	ALL	Yes	Yes	Yes	Yes	-	-	-	No
Gohn, Mills, and Towery (2014)	1995-2007 US	317	ALL	Yes	-	-	-	-	-	-	Yes

Table 10: Summary of previous empirical results for the fourth strand of literature: Duration

This table shows the most important papers that deal with strand 4 of public-to-private research. ALL stands for all going private transactions (LBOs, MBOs. MBIs, IBOs).

Study	Sample period/ country	Type of deal	Obs.	Main result of the study
Kaplan (1991)	1979-86 US	ALL	183	After year 5, the conditional probability of returning to public ownership decreases.
Van de Gucht and Moore (1998)	1980-92 US	ALL	343	Until year 7, the conditional probability of returning to public markets increases, while after seven years, it decreases. The timing of reversion is influenced by the financial markets' climate.
Wright, Robbie, Thompson and Starkey (1994)	1981-92 UK	ALL	2,023	Ownership, financial, and market-related factors determine the duration of the private status.
Wright, Thompson, Robbie and Wong (1995)	1983-86 UK	ALL	140	The conditional probability of reversion increases strongly between year 3 and year 6, and subsequently decreases.
Halpern, Kieschnick and Rotenberg (1999)	1981-85 US	ALL	126	Longevity of the private status is increasing in managerial equity stake.
Stromberg (2007)	1970-2007 Global (includes also private-to-private	ALL	Over 21,000	Longevity of the private status increases over time. Privately held pre-LBO firms are more likely to go public than firms in public-to-private LBO deals. Private equity backed LBOs are more likely to exit early than MBOs.
Cao and Lerner (2009)	deals) 1981-2003 US	ALL	526	Average duration of 3.5 years. Returns decrease for longer holding periods, but quick flips perform even more poorly.

european corporate governance institute

about ECGI

The European Corporate Governance Institute has been established to improve *corporate governance through fostering independent scientific research and related activities.*

The ECGI produces and disseminates high quality research while remaining close to the concerns and interests of corporate, financial and public policy makers. It draws on the expertise of scholars from numerous countries and bring together a critical mass of expertise and interest to bear on this important subject.

The views expressed in this working paper are those of the authors, not those of the ECGI or its members.

www.ecgi.org

european corporate governance institute

ECGI Working Paper Series in Finance

Editorial	Board
Lanonai	Doard

Editor	Ernst Maug, Professor for Corporate Finance, Mannheim Business School, University of Mannheim
Consulting Editors	Franklin Allen, Nippon Life Professor of Finance and Economics, The Wharton School, University of Pennsylvania
	Julian Franks, Professor of Finance, London Business School Marco Pagano, Professor of Economics, Facoltà di Economia Università di Napoli Federico II
	Xavier Vives, Professor of Economics and Financial Management, IESE Business School, University of Navarra
	Luigi Zingales, Robert C. McCormack Professor of Entrepreneurship and Finance, University of Chicago, Booth School of Business
Editorial Assistants :	Tamas Barko, University of Mannheim Ulrich Keesen, University of Mannheim Mengqiao Du, University of Mannheim

www.ecgi.org\wp

european corporate governance institute

Electronic Access to the Working Paper Series

The full set of ECGI working papers can be accessed through the Institute's Web-site (www.ecgi.org/wp) or SSRN:

Finance Paper Series	http://www.ssrn.com/link/ECGI-Finance.html
Law Paper Series	http://www.ssrn.com/link/ECGI-Law.html

www.ecgi.org\wp